

# Ireland's Land, Agri-Food System Map

# In 2020, Irish Agri-Food System stakeholders came together to develop a ten year vision for the sector called Food Vision 2030. The agreed vision is that:

"Ireland wants to become a world leader in sustainable food systems, leveraging its innovative agri-food sector to meet the highest standards of sustainability – economic, environmental and social – and produce the following effects: a sustainable and competitive sector driven by technology and talent, safe and nutritious food valued at home and abroad and viable and resilient primary producers with enhanced wellbeing."



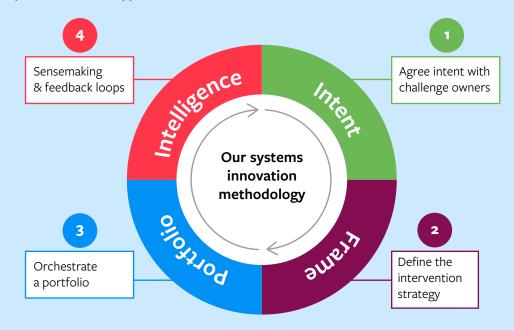
An Roinn Talmhaíochta, Bia agus Mara Department of Agriculture, Food and the Marine The Department of Agriculture, Food, and the Marine has partnered with EIT Climate-KIC to work with public and private stakeholders in the Irish Land Agri-Food sector to help the sector deliver on the above vision.



EIT Climate KIC - Europe's largest climate innovation partnership are applying their **'Deep Demonstration' model** of innovation to the entire agri-food and biobased value chain, from soil to farm to fork to society.

Deep Demonstrations accelerate learning about how to change a system in the context of urgency, complexity, uncertainty, inequality and diversity. The Deep Demonstration process starts with gaining a detailed understanding of the system, which is documented in the form of a systems map. The system map used in this project is based on a food systems framework that includes the following four key components: Socio-Economic Drivers, Environmental Drivers, Food System Activities, Food System Outcomes.

The mapping of the system **provides the context to identify the multiple levers of change** and potential **points of intervention** needed to move from the current state to the desired end state. This system map documents the Irish Land, Agri-Food system as of January 2023 and while the system itself will continue to evolve and adapt, **this map represents a baseline at a moment in time**!



#### Deep Demonstration Approach:




#### 1. Ireland Land-Agri-Food System

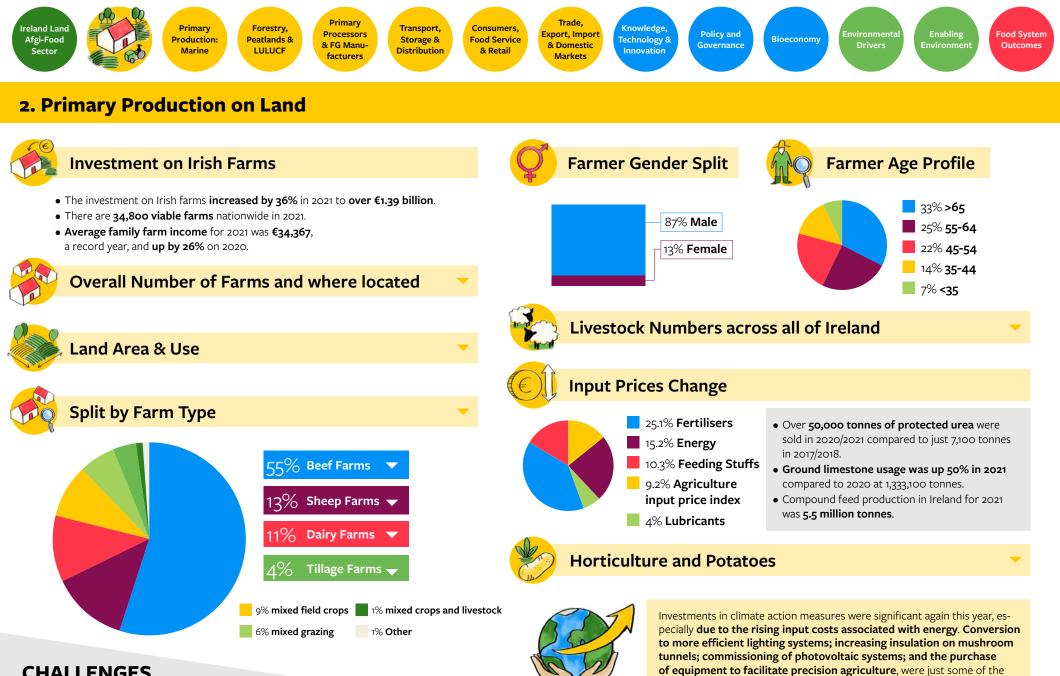


Food Vision 2030 sets out a vision for Ireland to become a world leader in **Sustainable Food Systems** (SFS) by 2030.

The sector is Ireland's oldest and largest indigenous sector. It produces food and ingredients with a global reputation for quality and safety.

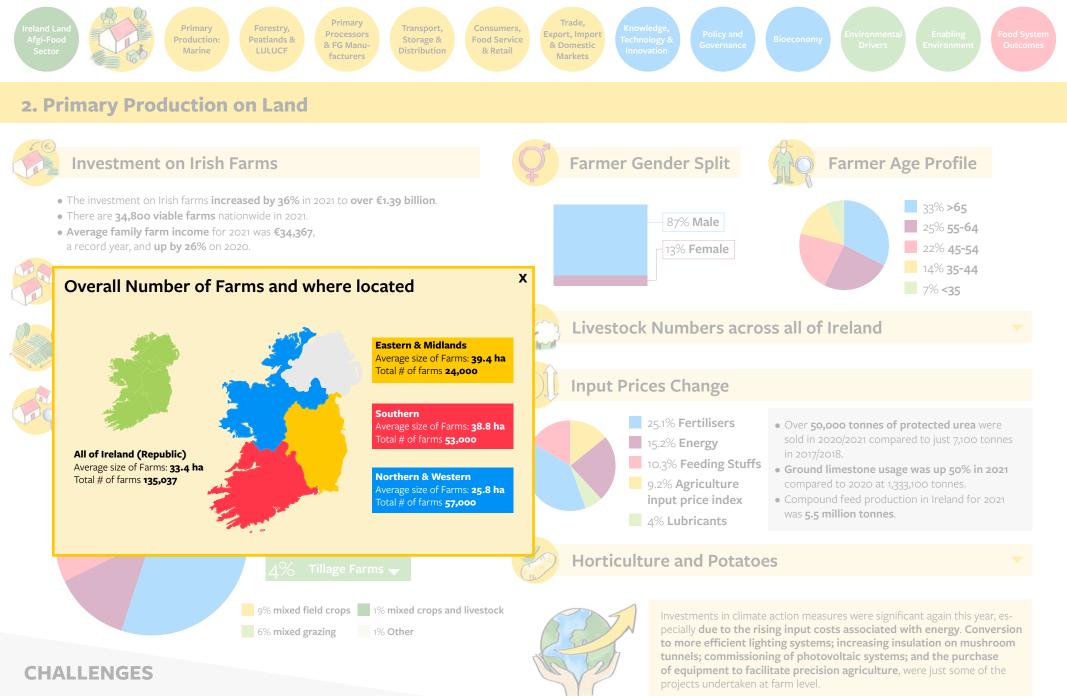
Ireland's agri-food exports were a record **€15.4 billion** in 2021, a 50% increase in 10 years. **Agri-Food exports** represented **9.4%** of Irish merchandising exports and the sector had a trade surplus of **€5.6 billion**.



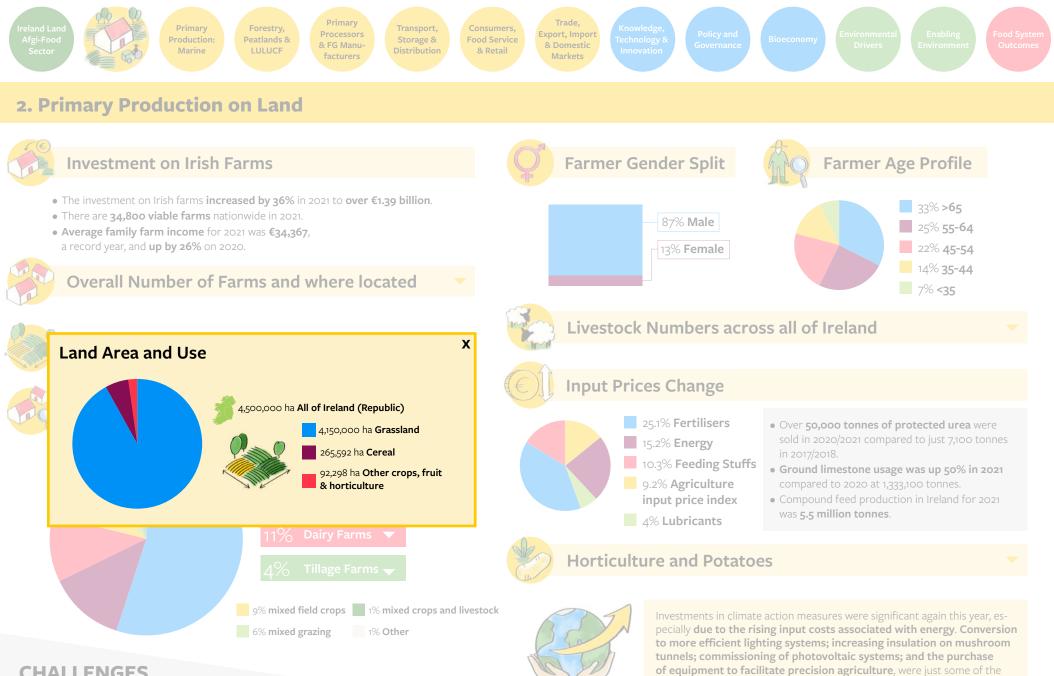


projects undertaken at farm level.

- 1. Diversification of income streams for farmers.
- 2. Reducing methane emissions.
- 3. Increasing carbon sequestration.
- 4. Ensuring a just transition for all impacted farmers.
- 5. Managing the challenges and opportunities from LULUCF.



- 1. Diversification of income streams for farmers.
- 2. Reducing methane emissions.
- 3. Increasing carbon sequestration.
- 4. Ensuring a just transition for all impacted farmers.
- 5. Managing the challenges and opportunities from LULUCF.

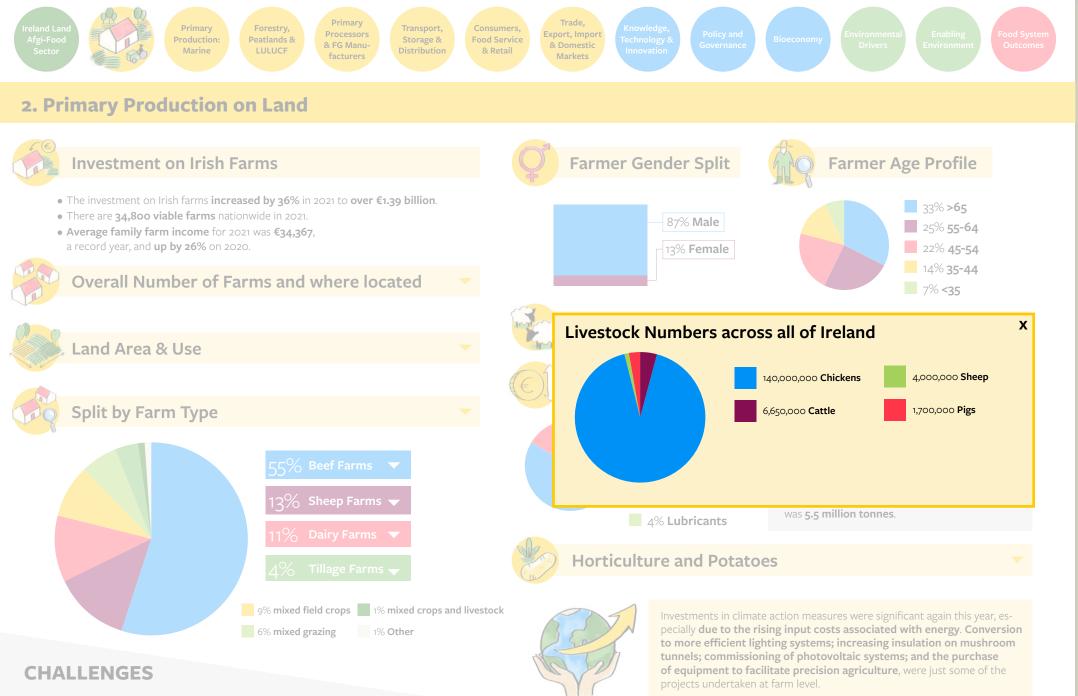


projects undertaken at farm level.

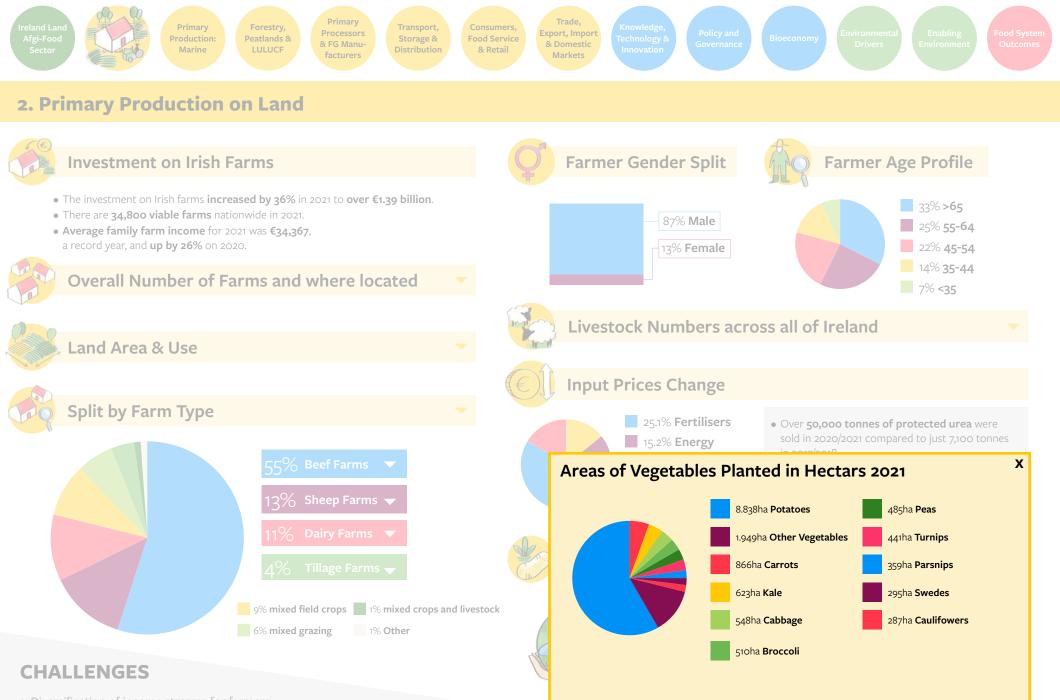
- 1. Diversification of income streams for farmers.
- 2. Reducing methane emissions.
- 3. Increasing carbon sequestration.
- 4. Ensuring a just transition for all impacted farmers.
- 5. Managing the challenges and opportunities from LULUCF.



5. Managing the challenges and opportunities from LULUCF.



- 1. Diversification of income streams for farmers.
- 2. Reducing methane emissions.
- 3. Increasing carbon sequestration.
- 4. Ensuring a just transition for all impacted farmers.
- 5. Managing the challenges and opportunities from LULUCF.



1. Diversification of income streams for farmers.

2. Reducing methane emissions.

3. Increasing carbon sequestration.

4. Ensuring a just transition for all impacted farmers.

5. Managing the challenges and opportunities from LULUCF.

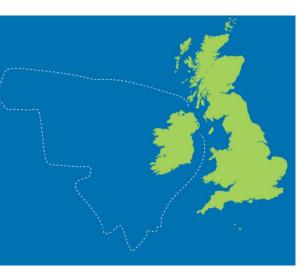




#### Resources

Marine territory is 880,000km<sup>2</sup> (land mass is c.84,000km<sup>2</sup>).

**450,000 km<sup>2</sup> of this** falls within 200 nautical miles of Ireland's shores making it part of our **exclusive economic zone** (EEZ).



# Production



• 309 Aquaculture units (farms)

Markets

• **40,000 tonnes** of seaweed harvested annually

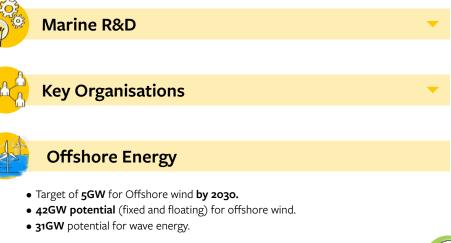


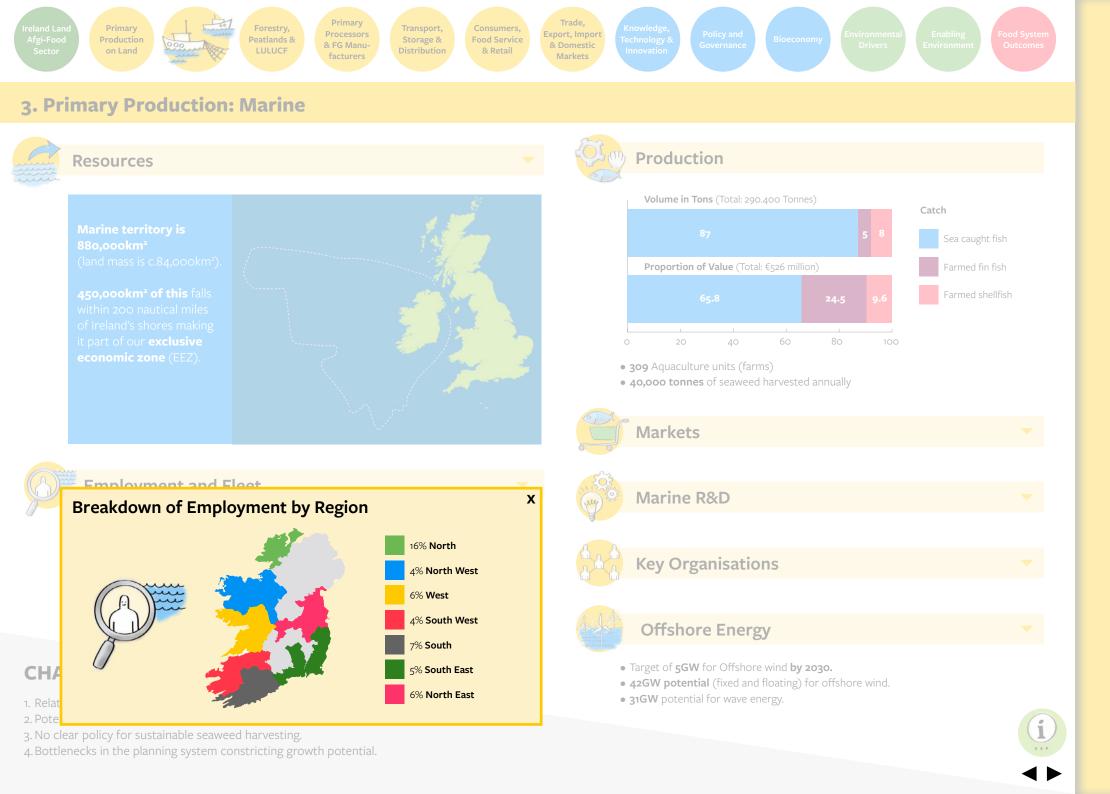
#### Employment and Fleet

- 2,881 Directly employed in the sector.
- 13,550 Indirectly employed in the seafood sector.
- 20% increase in employment in blue bioeconomy since 2016.
- 2,030 registered vessels in Dec 2021.
- Offshore fleet of just **220 vessels** (length >18m).
- Net profitability of offshore fleet is 18%, ranges from 88% for dredgers to -10% for drift and fixed nets.

- 1. Relatively small sector of the agri-food system.
- 2. Potential of seaweed in feed, fertiliser and food not well understood.
- 3. No clear policy for sustainable seaweed harvesting.
- 4. Bottlenecks in the planning system constricting growth potential.











#### Resources

Marine territory is 880,000km<sup>2</sup> (land mass is c.84,000km<sup>3</sup>

**450,000km<sup>2</sup> of this** falls within 200 nautical miles of Ireland's shores making it part of our **exclusive economic zone** (EEZ).



#### Employment and Fleet

- 2,881 Directly employed in the sector.
- 13,550 Indirectly employed in the seafood sector.
- 20% increase in employment in blue bioeconomy since 2016.
- 2,030 registered vessels in Dec 2021.
- Offshore fleet of just **220 vessels** (length >18m).
- Net profitability of offshore fleet is 18%, ranges from 88% for dredgers to -10% for drift and fixed nets.

### CHALLENGES

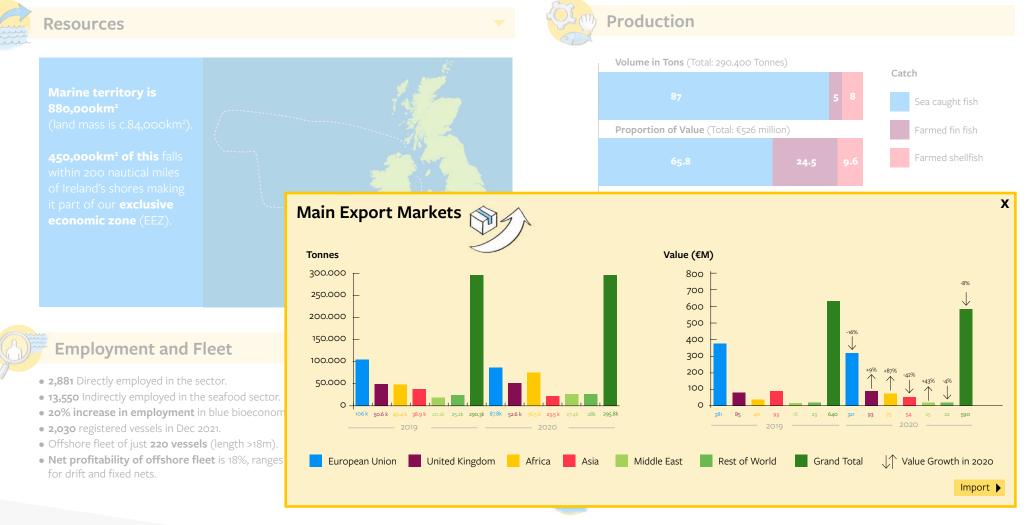
- 1. Relatively small sector of the agri-food system.
- 2. Potential of seaweed in feed, fertiliser and food not well understood.
- 3. No clear policy for sustainable seaweed harvesting.
- 4. Bottlenecks in the planning system constricting growth potential.

Volume in Tons (Total: 290.400 Tonnes) Catch Sea caught fish Х Markets Domestic Sales Value €406M **Top Selling Species** <u>→</u> 3% €316M Retail Value €120M Salmon €90M Food Service Value **€46M** Cod The Business of Seafood -11.6% Growth 2019 2020 sey Export Markets Import Brexit resulted in a €43 million loss in quota value (15%) to the Irish Fleet

- Target of **5GW** for Offshore wind **by 2030**.
- 42GW potential (fixed and floating) for offshore wind.
- 31GW potential for wave energy.

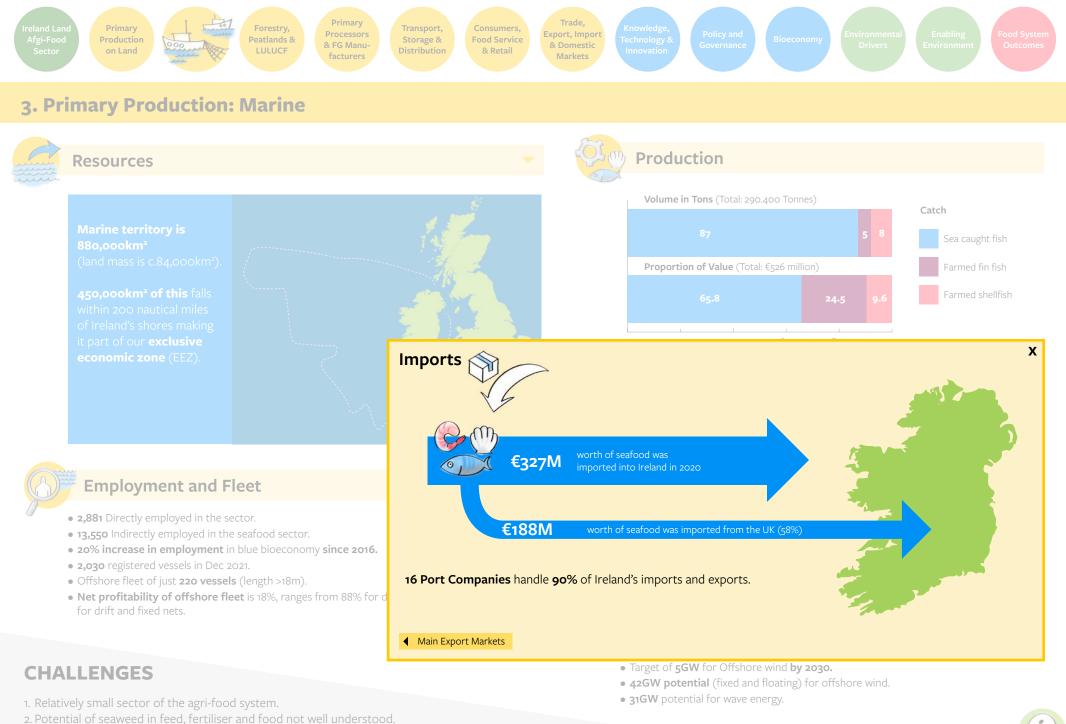
Production





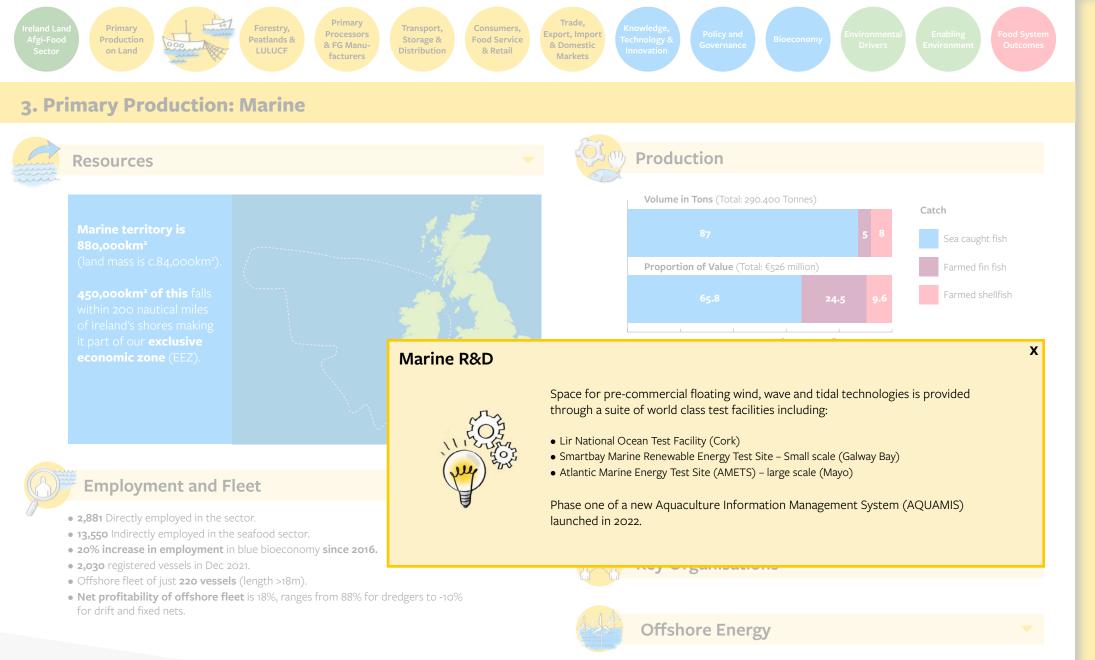
- 1. Relatively small sector of the agri-food system.
- 2. Potential of seaweed in feed, fertiliser and food not well understood.
- 3. No clear policy for sustainable seaweed harvesting.
- 4. Bottlenecks in the planning system constricting growth potential.

- Target of **5GW** for Offshore wind **by 2030**.
- 42GW potential (fixed and floating) for offshore wind.
- 31GW potential for wave energy.



3. No clear policy for sustainable seaweed harvesting.

4. Bottlenecks in the planning system constricting growth potential.



• Target of **5GW** for Offshore wind **by 2030**.

• 31GW potential for wave energy.

• 42GW potential (fixed and floating) for offshore wind.

- 1. Relatively small sector of the agri-food system.
- 2. Potential of seaweed in feed, fertiliser and food not well understood.
- 3. No clear policy for sustainable seaweed harvesting.
- 4. Bottlenecks in the planning system constricting growth potential.





#### Resources

Marine territory is 880,000km<sup>2</sup> (land mass is c.84,000km<sup>2</sup>

**450,000km<sup>2</sup> of this** falls within 200 nautical miles of Ireland's shores making it part of our **exclusive economic zone** (EEZ).



#### Employment and Fleet

- 2,881 Directly employed in the sector.
- 13,550 Indirectly employed in the seafood sector.
- 20% increase in employment in blue bioeconomy since 2016.
- 2,030 registered vessels in Dec 2021.
- Offshore fleet of just **220 vessels** (length >18m).
- Net profitability of offshore fleet is 18%, ranges from 88% for dredgers to -10% for drift and fixed nets.

### CHALLENGES

- 1. Relatively small sector of the agri-food system.
- 2. Potential of seaweed in feed, fertiliser and food not well understood.
- 3. No clear policy for sustainable seaweed harvesting.
- 4. Bottlenecks in the planning system constricting growth potential.

#### W Production



#### **Key Organisations**

#### Department of Agriculture, Food and the Marine

State Agencies:

- BIM Ireland Seafood Development Authority
- The Sea-Fisheries Protection Authority,
- Udaras na Gaeltachta
- Aquaculture & Fisheries Development Centre

#### Others:

- The Marine Institute
- MaREI Research Centre for Energy, Climate and the Marine.
- Circular Bioeconomy Cluster South West
- Marine Ireland Industry Network
- Killybegs Fishermen's Organisation
  - Target of **5GW** for Offshore wind **by 2030.**
  - 42GW potential (fixed and floating) for offshore wind.
  - **31GW** potential for wave energy.

Х



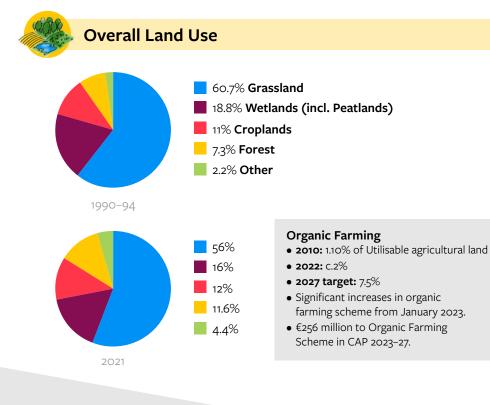
#### 4. Forestry, Peatlands & LULUCF



#### Land Use, Land Use Change & Forestry (LULUCF)

• Ireland has deferred a decision on its LULUCF emissions reduction targets to the end of 2023.

• Awaiting the finalisation of a National Land Use Strategy.





#### Peatlands

Almost 16% of national territory covered by Peat bogs and Moors & Heathlands in 2018.

- Mostly located on the West coast, in the midlands, and Wicklow Mountains.
- More than **70% are used for agriculture** in 2018.

In 2019 overall conservation status mainly reported as bad and deteriorated.









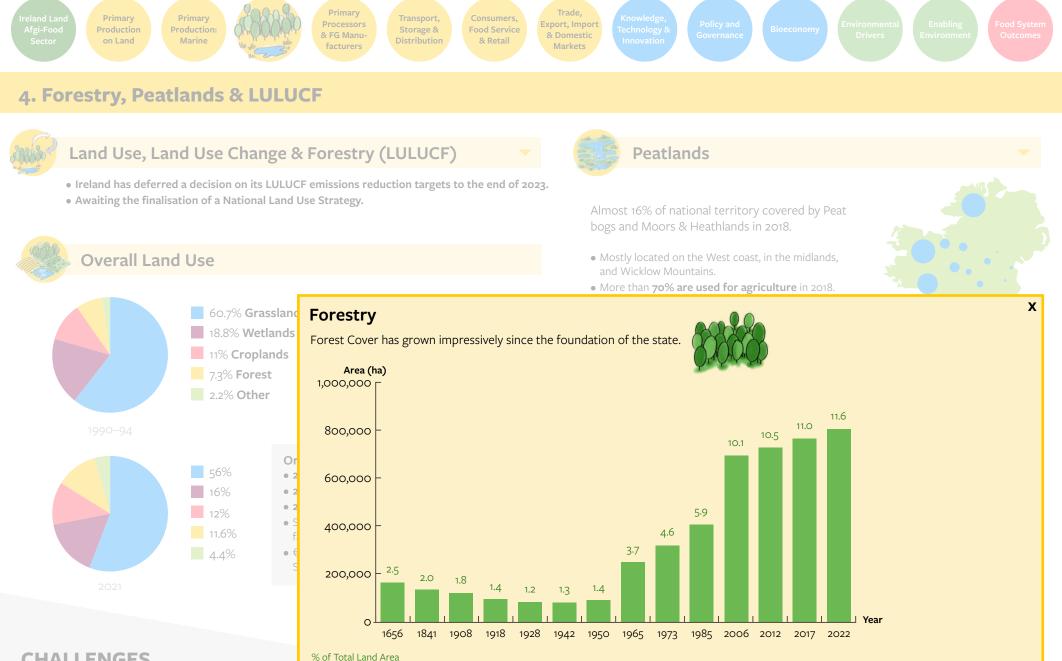
### Afforestation

#### **State Investment**

#### **CHALLENGES**

1. Afforestation levels have been well below targets for many years.

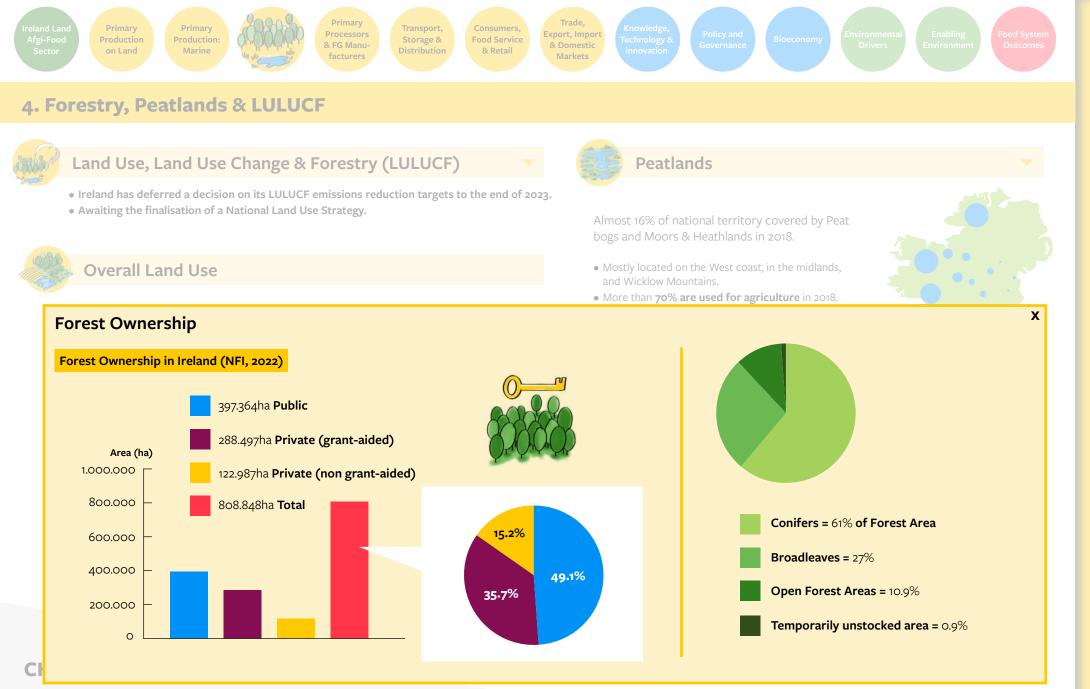
- > Over 4,000 licences were granted in 2021, a 56% increase on the previous year.
- > A further 30% increase in this figure is targeted for 2022.
- > Forest Road licencing was up by 20% in the first quarter of 2022 as well.
- 2. Integration of forestry expertise in agricultural extension systems.
- 3. Separation of Agricultural emissions and LULUCF emissions in national inventory.
- 4. Developing the wood value chain in Ireland.



#### **CHALLENGES**

1. Afforestation levels have been well below targets for many years.

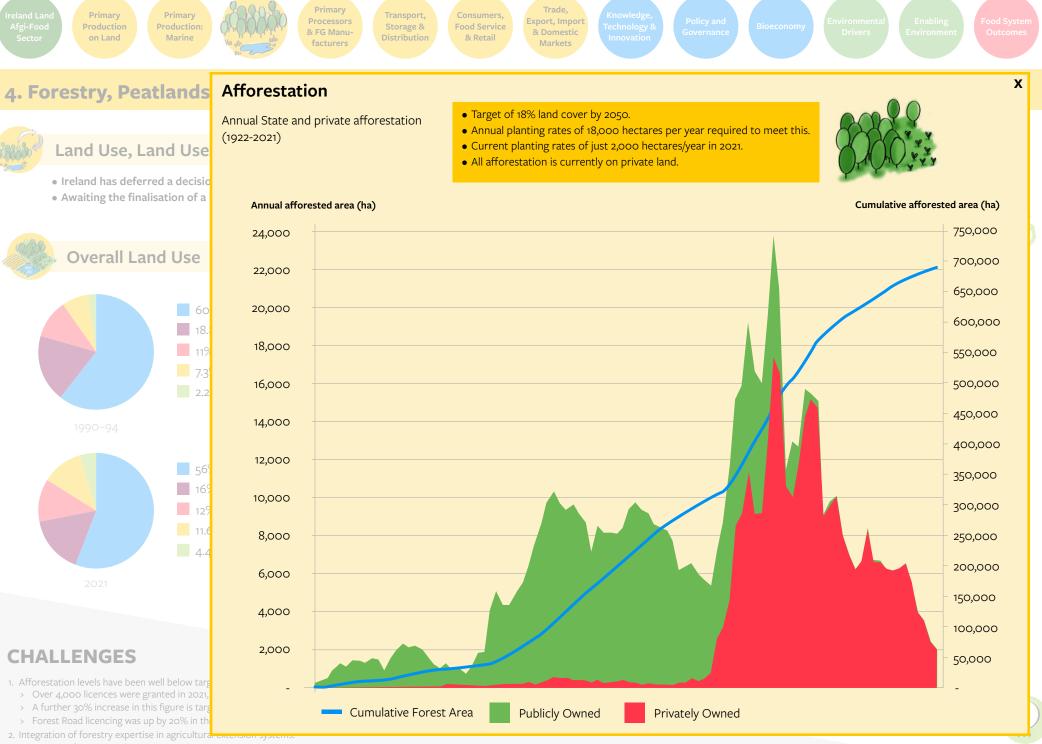
- > A further 30% increase in this figure is targeted for 2022.
- > Forest Road licencing was up by 20% in the first quarter of 2022 as well.
- 3. Separation of Agricultural emissions and LULUCF emissions in national inventory.
- 4. Developing the wood value chain in Ireland.



1. Afforestation levels have been well below targets for many years.

- > Over 4,000 licences were granted in 2021, a 56% increase on the previous ye
- > A further 30% increase in this figure is targeted for 2022.
- > Forest Road licencing was up by 20% in the first quarter of 2022 as well.
- 2. Integration of forestry expertise in agricultural extension systems
- 3. Separation of Agricultural emissions and LULUCF emissions in national inventory.

4. Developing the wood value chain in Ireland.

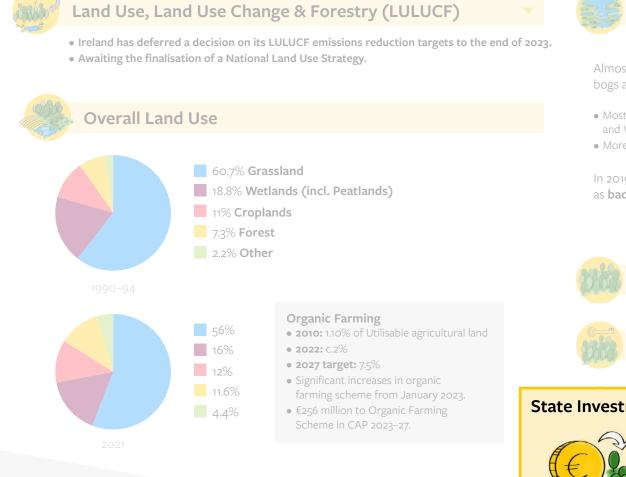


3. Separation of Agricultural emissions and LULUCF emissions in national inventory.

4. Developing the wood value chain in Ireland.



#### 4. Forestry, Peatlands & LULUCF





#### **Peatlands**

Almost 16% of national territory covered by Peat bogs and Moors & Heathlands in 2018.

- Mostly located on the West coast, in the midlands,
- More than **70% are used for agriculture** in 2018.

In 2019 overall conservation status mainly reported as bad and deteriorated.



#### **Forest Ownership**

#### State Investment



- 40% decline in total investment by the state since 2009 to just under €70 million in 2021.
- €1.318 billion announced for new forestry scheme in 2022.
- Premiums for planting trees to be increased by between 46% and 66% and extended to 20 years for farmers.



Х

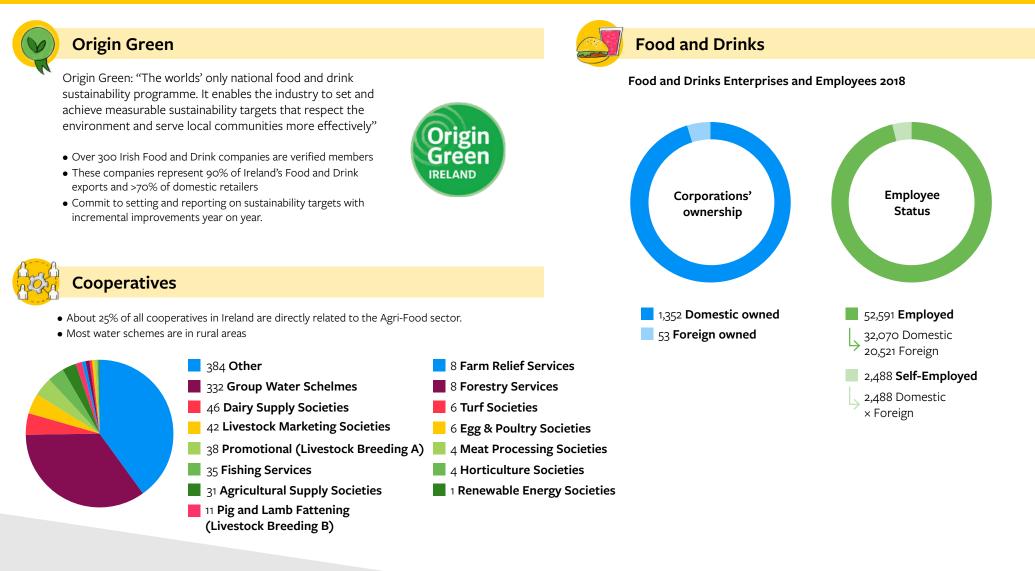
#### **CHALLENGES**

1. Afforestation levels have been well below targets for many years.

- > A further 30% increase in this figure is targeted for 2022.
- > Forest Road licencing was up by 20% in the first quarter of 2022 as well.
- 3. Separation of Agricultural emissions and LULUCF emissions in national inventory.
- 4. Developing the wood value chain in Ireland.



#### 5. Primary Processors & Finished Goods Manufacturers – Cooperatives & Associations



- 1. Market demand for reporting emissions per unit production instead of total emissions reductions
- 2. Maintaining Ireland's 'Green, Family Farm' brand
- 3. Developing new cooperatives/producer associations that put power in the hands of producers

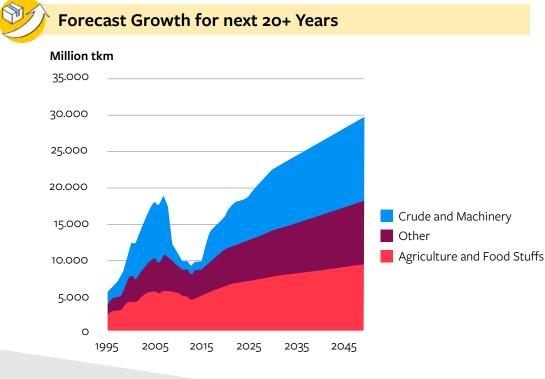


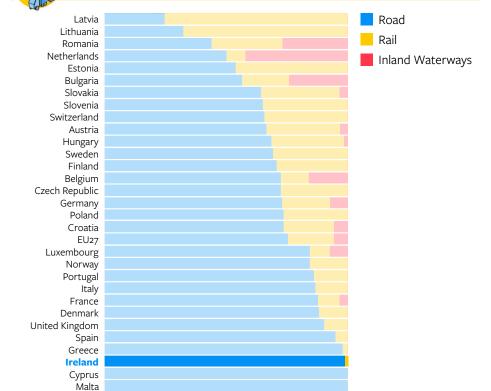
#### 6. Transport, Storage & Distribution

In 2019, Irish registered goods vehicles made 14.5 million laden journeys and transported a total of 159.4 million tonnes of freight.

The greatest share of total freight activity in terms of tonne-kilometres related to the carriage of foodstuffs (24.4%).

In 2019, there were 3,799 licensed hauliers in Ireland.





Modes of Transport used for Freight



Europe's Position on Alternative Fuels & Greenhouse Gas Emissions

Ireland Adoption across all Transport

- 1. Investment in the infrastructure needed to support a shift to alternative fuels.
- 2. Incentivising small operators to convert to new low emissions trucks such as; Electric or Alternative fuels.
- 3. Encouraging collaboration across stakeholders to reduce less than full truckloads on the roads.



# 6. Transport, Storage & Distribution

total of 159.4 million The greatest share of carriage of foodstuf In 2019, there were	of total freight activity in terms of tonne-kilometres related to the	Latvia Lithuania Romania Romania Netherlands Estonia Bulgaria Slovakia Slovakia Slovenia Slovakia Slovenia Switzerland Austria Hungary Sweden Finland Belgium Czech Republic Germany Poland	es of Transport used for Freight
25.000 20.000 15.000 10.000 5.000 0 1995 20 CHALLENGES	<ul> <li>Europe's position on Alternative Fuels</li> <li>"Alternative fuels" means fuels or power sources that serve, at least p for fossil oil sources in the energy supply to transport and which have contribute to its decarbonisation and enhance the environmental per transport sector.</li> <li>EU observatory recognises six types of alternative fuels:</li> <li>Electricity,</li> <li>Hydrogen,</li> <li>Biofuels,</li> <li>Synthetic and paraffinic fuels,</li> <li>Natural gas, including biomethane, in gaseous form (compressed na Liquefied Natural gas (liquefied natural gas (LNG)),</li> <li>Liquefied petroleum gas (LPG).</li> </ul>	e the potential to rformance of the	Sreenhouse gas emissions from transport in Ireland

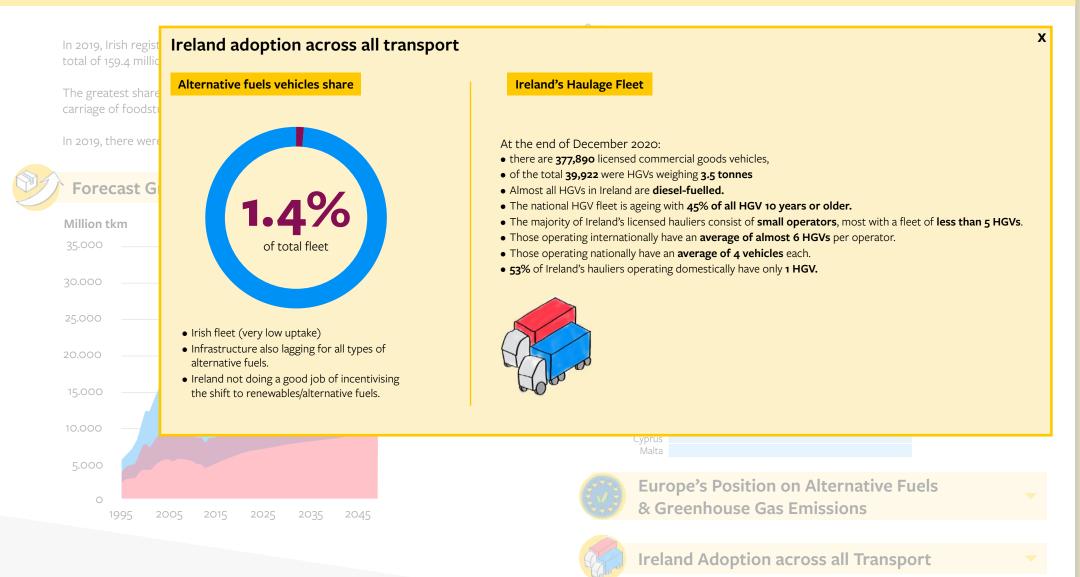
1. Investment in the infrastr

2. Incentivising small operat

3. Encouraging collaboration across stakeholders to reduce less than full truckloads on the roads.



#### 6. Transport, Storage & Distribution



- 1. Investment in the infrastructure needed to support a shift to alternative fuels.
- 2. Incentivising small operators to convert to new low emissions trucks such as; Electric or Alternative fuels.
- 3. Encouraging collaboration across stakeholders to reduce less than full truckloads on the roads.



#### 7. Consumers, Food Service & Retail



#### **Household Consumption**

Household consumption (Personal Consumption Expenditure) of food and drink was €10.5 billion in 2018.

- 1. The largest product category was drink, amounting to €2.6 billion (Alcoholic drinks accounted for €1.7 billion of this).
- 2. €2 billion on meat.
- 3. Other food products €1.2 billion (This category includes tea, coffee, ready-made foods and processed snacks).



#### **Out of Home Consumption**

Food and drink consumed in pubs and restaurants. Households spent approximately:

- 1. €7.1 billion on food ,
- 2. €5.5 billion on drinks.



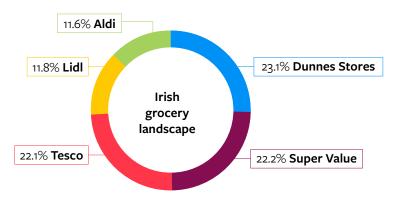
### **Buying Insights**



Food & Packaging Waste



The Irish grocery landscape is dominated by five core players:



A number of convenience stores have a significant presence in the marketplace:



# **CHALLENGES**

1. Measure food waste from retail and households to identify ways to reduce it.

- 2. Joint investment in the development of AD plants to produce biogas.
- 3. Retailers working collaboratively with primary producers and manufacturers to reduce single-use plastic and to encourage circular flows.
- 4. Better communication about sustainable low impact diets to encourage consumers to make different choices.
- 5. Consumers need to understand where their food comes from and appreciate the true cost of the food that they eat.



### 7. Consumers, Food Service & Retail



#### **Household Consumption**

Household consumption (Personal Consumption Expenditure) of food and drink was **€10.5 billion in 2018**.

- The largest product category was drink, amounting to €2.6 billion (Alcoholic drinks accounted for €1.7 billion of this).
- 2. **€2 billion** on meat.
- 3. Other food products **€1.2 billion** (This category includes tea, coffee, ready-made foods and processed snacks).

# Rot

#### **Out of Home Consumption**

Food and drink consumed in pubs and restaurants. Households spent approximately:

- 1. **€7.1 billion** on food ,
- 2. **€5.5 billion** on drinks.

# **Buying Insights**



- 62% want more sustainably produced food. However, only one-third (37%) willing to pay more for it.
- Almost one-third (32%) making a conscious effort to eat less meat and dairy.
- Over two-thirds (71%) don't do any grocery shopping online, contrasting with significant growth of online shopping seen in other sectors.
- 1 in 3 order takeaway at least once a week, versus 1 in 10 dining out.
- 44% believe there is no difference in quality and taste between own-brand and branded food products.
- Around half (49%) see price as primary deciding factor when purchasing food and groceries, but health credentials becoming increasingly important.



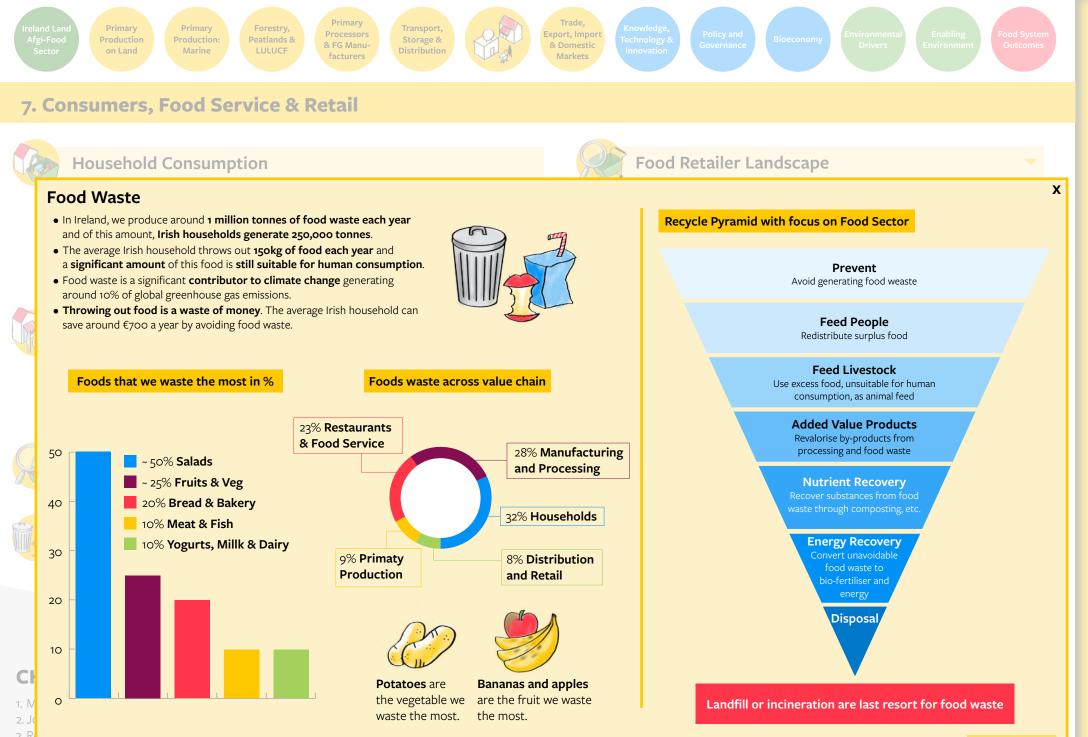
A number of convenience stores have a significant presence in the marketplace:

**Musgrave operates** Centra, Daybreak

ndependent operators Gala, Costcutter, Fresh The Good Food Market t**rol Forecourt players** Applegreen, Maxol

#### **Obesity in Ireland**

- 1. Measure food waste from retail and households to identify ways to reduce it.
- 2. Joint investment in the development of AD plants to produce biogas.
- 3. Retailers working collaboratively with primary producers and manufacturers to reduce single-use plastic and to encourage circular flows.
- 4. Better communication about sustainable low impact diets to encourage consumers to make different choices.
- 5. Consumers need to understand where their food comes from and appreciate the true cost of the food that they eat.



Packaging Waste

5. Consumers need to understand where their food comes from and appreciate the true cost of the food that they eat.

4.B



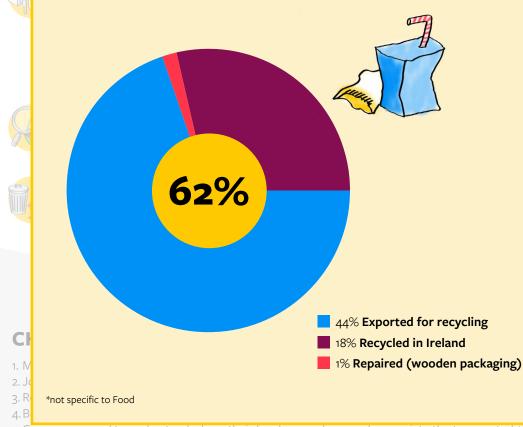
#### 7. Consumers, Food Service & Retail

#### Household Consumption

#### Packaging Waste in Ireland\*

#### Treatment

In 2020, almost a third of our packaging waste was sent for incineration with energy recovery. We need to divert more of this to recycling to meet our recycling targets. The share of plastic going to energy recovery is continuing to grow, this limits progress on plastic recycling and adds to our carbon emission.



#### Food Retailer Landscape



# over 1 million tonnes

of package waste were generated in Ireland for the fourth year in a row.



of all waste collected at kerbside is packaging.

Food Waste

Х





Household consumption (Personal Consumption Expenditure) of food and drink was **€10.5 billion in 2018**.

- The largest product category was drink, amounting to €2.6 billion (Alcoholic drinks accounted for €1.7 billion of this).
- 2. €2 billion on meat.
- Other food products €1.2 billion (This category includes tea, coffee, ready-made foods and processed snacks).

# 46

#### **Out of Home Consumption**

Food and drink consumed in pubs and restaurants. Households spent approximately:

- 1. **€7.1 billion** on food ,
- 2. **€5.5 billion** on drinks.

# Buying Insights



Food & Packaging Waste

#### Food Retailer Landscape

KPMG's recent 'Next Generation Retail 2022' study found:

- The vast majority (80%) of shoppers rate **'price'** and **'convenience'** as the **main reasons** why they choose one store over another,
- with **price sensitivity** 'much more pronounced' **among a younger cohort** of shoppers.
- just **20% of respondents** rank **'buying Irish'** or **'supporting local retailers'** as a key consideration of where to shop.

Sivery

• The cohort which is using the **online grocery channel** most is the **35-44-year-old group**.

22.1% Tesco

22.2% Super Value

A number of convenience stores have a significant presence in the marketplace:



#### **CHALLENGES**

1. Measure food waste from retail and households to identify ways to reduce it.

2. Joint investment in the development of AD plants to produce biogas.

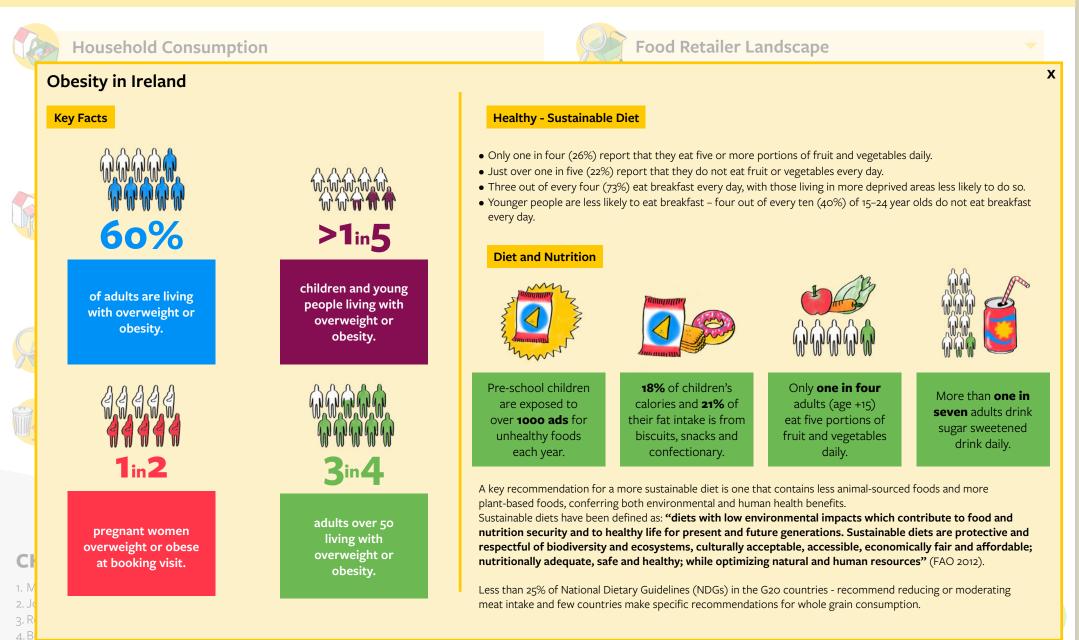
3. Retailers working collaboratively with primary producers and manufacturers to reduce single-use plastic and to encourage circular flows.

4. Better communication about sustainable - low impact diets to encourage consumers to make different choices.

5. Consumers need to understand where their food comes from and appreciate the true cost of the food that they eat.



#### 7. Consumers, Food Service & Retail



5. Consumers need to understand where their food comes from and appreciate the true cost of the food that they eat.

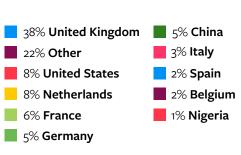




#### **Export Value**

- The value of agri-food exports for 2021 totalled **€15.4 billion**.
- Agri-food exports accounted for **9% of total exports** in 2021.
- There was a trade surplus in agri-food products of €5.6 billion in 2021.
- Irish food is exported to over 180 countries globally.







#### Import Value

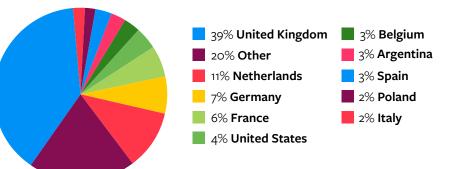
- Agri-food accounted for **9% of Ireland's total imports** in 2021.
- Agri-food imports were over €9.7 billion in 2021.



#### Where it was Imported from

- In 2021, agri-food goods were imported into Ireland from over 150 countries worldwide.
- Ireland's top five import countries were the United Kingdom, the Netherlands, Germany, France and the United States, which together accounted for 66% or €6.5 billion of Ireland's total imports for the year.
- The top five agri-food categories by value accounted for 51% of total agri-food sector imports in 2021 totalling over €4.9 billion.

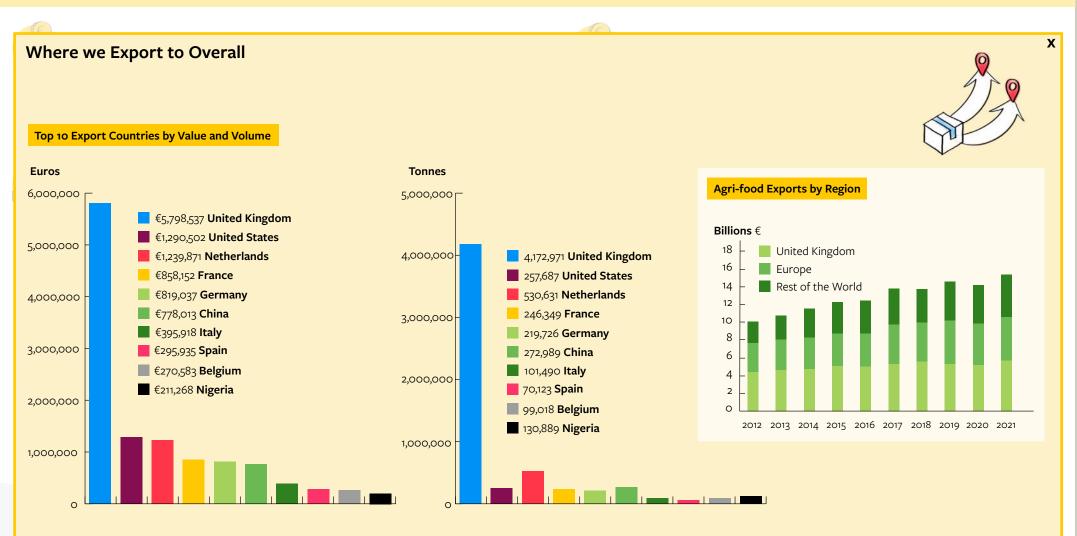
#### Top 10 Agri-food Imports by Countries 2021



What was Imported Overall

- 1. Consumers and governments in several key export markets are shifting to diets with less animal products.
- 2. The Irish brand as sustainable could be undermined if the sector does not reduce their emissions.
- 3. The high dependence on UK for both exports and imports could pose a risk to Ireland in the future, especially as they are no longer in the EU.
- 4. The profile of the products exported is focused predominantly on animal products.
- 5. Development of more direct trade flows direct to the EU via sea and not across the UK.





1. Consumers and governments in several key export markets are shifting to diets with less animal products.

2. The Irish brand as sustainable could be undermined if the sector does not reduce their emissions.

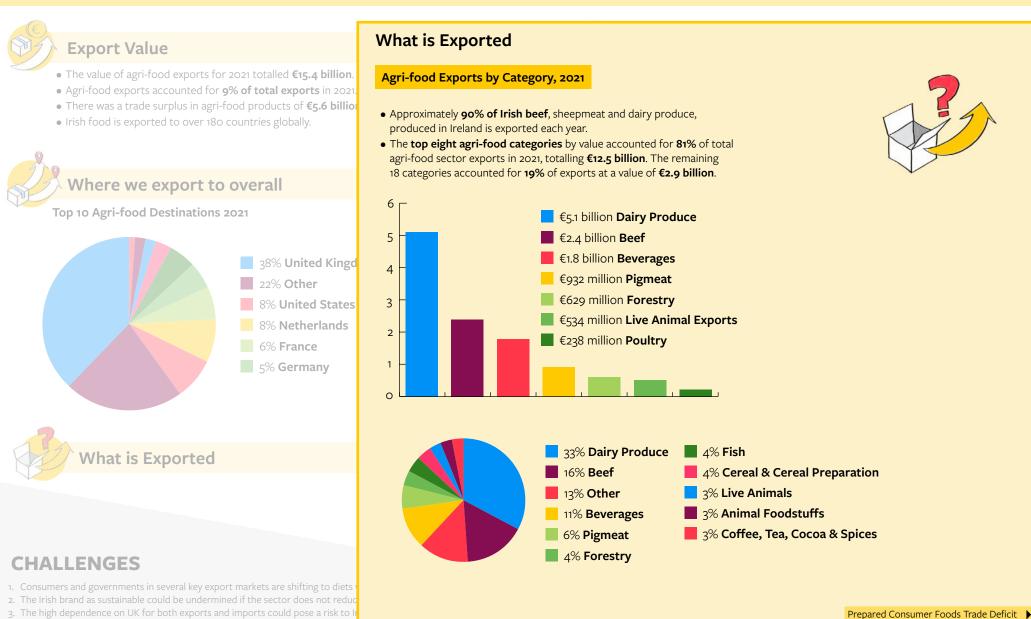
3. The high dependence on UK for both exports and imports could pose a risk to Ireland in the future, especially as they are no longer in the EU.

4. The profile of the products exported is focused predominantly on animal products.

5. Development of more direct trade flows direct to the EU via sea and not across the UK.



4. The profile of the products exported is focused predominantly on animal produ



.

Х



#### What is Exported

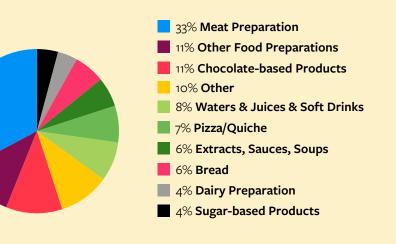
#### Prepared Consumer Foods Trade Deficit

The Prepared Consumer Foods sector (are value-added food and beverage products) accounted for over  $\notin$  2.7 billion in agri-food sector exports in 2021, and  $\notin$  3.4 billion in imports. This resulted in a trade deficit of  $\notin$  733 million.



Prepared Consumer Foods Exports by Category 2021

Meat preparations represent the majority of Prepared Consumer Foods exported from Ireland.





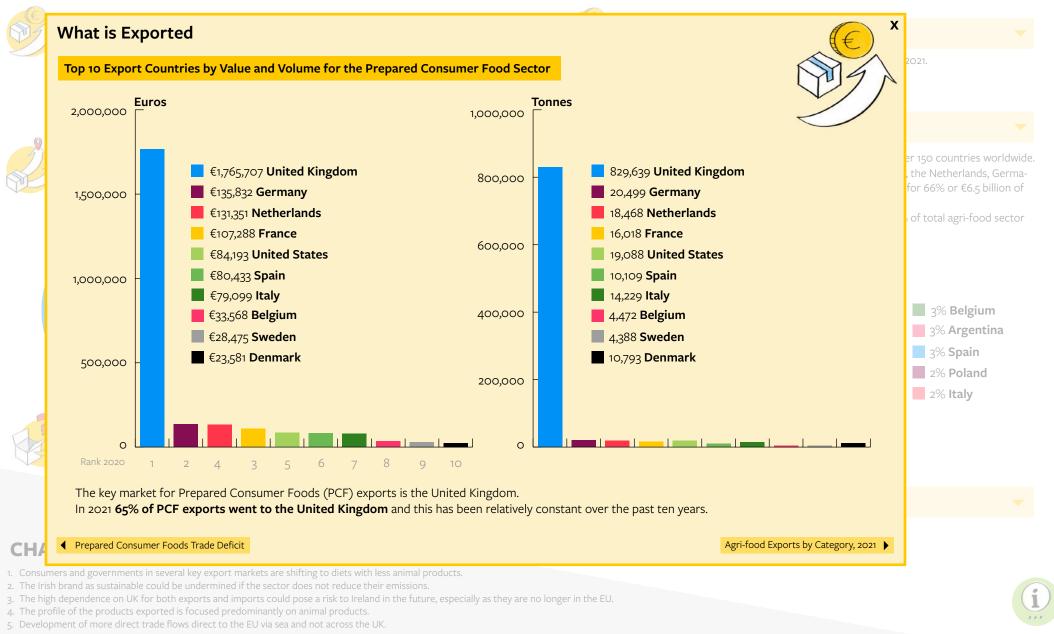
Top 10 Export Countries by Value and Volume for the Prepared Consumer Food Sector

Agri-food Exports by Category, 2021

5. Development of more direct trade flows direct to the EU via sea and not across the UK.

Х







#### **CHALLENGES**

- 1. Consumers and governments in several key export markets are shifting to diets with less animal products.
- 2. The Irish brand as sustainable could be undermined if the sector does not reduce their emissions.
- 3. The high dependence on UK for both exports and imports could pose a risk to Ireland in the future, especially as the
- 4. The profile of the products exported is focused predominantly on animal products.

What is **Exported** 

5. Development of more direct trade flows direct to the EU via sea and not across the UK.

Import Value Page 2

13% Cereal & Cereal Preparations

6% Coffee, Tea, Cocoa & Spices

6% Misc Edible Products & Preparations

4% Fruit & Vegetables Preparation based Products

11% Animal Foodstuffs

8% Fruit & Vegetables

10% Beverages

5% Forestry

4% Poultry



## 8. Trade, Export, Import & Domestic Markets



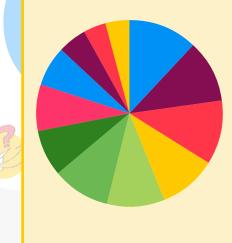
#### What was imported Overall

Prepared Consumer Foods Imported What & Where from

Meat Preparations €414 million. Waters, Juices & Soft Drinks €393 million. Fruit and Vegetable-based Products €378 million. Other Food Preparations €32 million. Fruit-based Bakery Products €84 million. Chocolate-based Products €327 million.



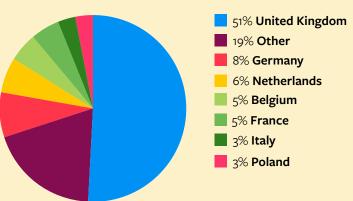
#### Prepared Consumer Foods Imports by Category, 2021



#### 12% Meat Preparation

- 11% Waters & Juices & Soft Drinks
- 11% Fruit & Vegetable-based
- 10% Cereal-based Products
- 10% Extracts, Sauces, Soups
- 10% Chocolate-based Products
- 8% Other Food Preparations
- 8% Other
- 7% Sugar-based Products
- 5% Dairy Preparation
- 4% Biscuits
- 4% Breads





CHAL

Consume
 The Irish
 The high

4. The profi

Import Value Page 1



## 9. Knowledge, Technology & Innovation



## Key Research Institutions

#### **Science Led**

- Department of Agriculture, Food and the Marine
- Teagasc
- Irish Universities
- Marine Institute
- Science Foundation Ireland
- Environmental Protection Agency
- Irish Research Council
- Higher Education Authority

#### Industry Led

- BIM Ireland's Seafood Development Agency
- Enterprise Ireland
- Technology Centres
- Technology Gateways

#### **Agri-Food Accelerator Programmes:**

- Bord na Mona Accelerate Green
- AgTech UCD Agccelerator
- NDRC National Accelerator Programme Dogpatch Labs
- Bord Bia/Enterprise Ireland/Teagasc Food Works
- Enterprise Ireland High Potential Start-ups Programme (Food)
- EPA: Green Enterprise, Innovation for a Circular Economy



**Consumer & Regulatory** 

European Funding

• Life Projects

Interreg

• Horizon Europe

• Food Safety Authority of Ireland

• National Standards Authority of Ireland

• European Innovation Projects (EIPs)

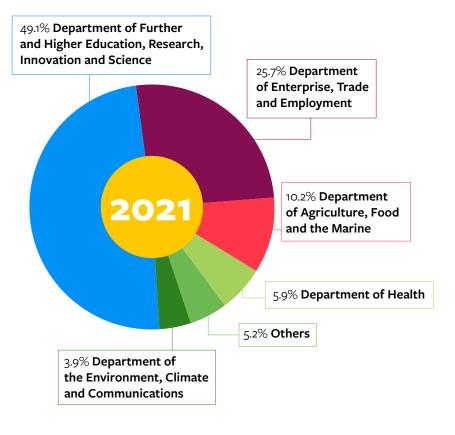
• European Maritime and Fisheries Fund

• Common Agricultural Policy

• Bord Bia

## Government Budget Allocations for R&D 2020-2021

- Food & Beverage Company investment in R&D in 2018 = 0.63% of turnover
- This was 91% of public investment
- Target of 1% of turnover by 2030



- 1. Complexity and diversity of state funding for research and innovation.
- 2. Low margins in the agri-Food sector can inhibit investment in R&D.
- 3. Clear pathways to scaling and impact.



## 10. Policy and Governance

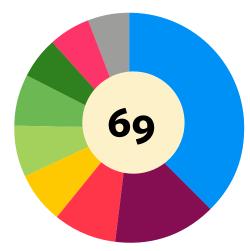


### Governance



## Governance Within Department of Agriculture, Food and the Marine (DAFM):

#### Number of Divisions by Section



- 26 One Welfare One Health
- 10 CAP Pillar I and II Coordination
- 6 Strategic Communications
- **5 Seafood and Marine**
- 5 BREXIT
- 5 Governance
- 4 Environment
- 4 Agri-Food Strategy
- 4 Project Management Office (PMO)



## Common Agricultural Policy 2023-2027

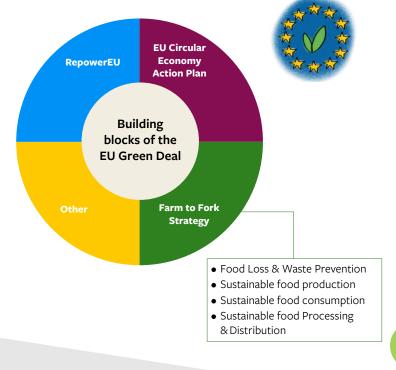
## Key Irish Policies and Policy Inputs



## **External Policy Environment**

#### The EU Green Deal aims to:

- 1. Make Europe the first Climate Neutral continent by 2050.
- 2. Reduce greenhouse gas emissions by **55% by 2030**, compared to 1990 levels.
- 3. Plant **3 billion additional trees** by 2030.



- 1. EU policy is driving changes in Irish policy, but implementation of actions to achieve actual sustainability outcomes is still lagging.
- 2. CAP is ambitious in its aims, but many farmers will be able to access payments without the need to implement much on their farms.
- 3. There is a willingness to make the system more sustainable, but institutions and policies will need to change to align with systemic challenges.
- 4. There are many good strategies and plans, but very limited accountability for implementation.
- 5. There are many stakeholders across the marine, land, agri-food system making coordination a real challenge.



## 10. Policy and Governance

#### Governance

#### Government Departments linked with the Agri-Food Sector

Government Department	Related State Agencies/Offices
Department of Agriculture, Food and the Marine (DAFM)	<ul> <li>Aquaculture Licences and Appeals Bord</li> <li>Bord Bia / Origin Green</li> <li>Bord lascaigh Mhara (BIM) (Marine)</li> <li>Coillte (Forestry)</li> <li>Marine Institute</li> <li>National Milk Agency</li> <li>Sea Fisheries Protection Authority</li> <li>Teagasc</li> <li>Veterinary Council of Ireland</li> </ul>
Department of Enterprise, Trade and Employment	<ul> <li>Intellectual Property Office of Ireland</li> <li>Local Enterprise Office</li> <li>Enterprise Ireland</li> <li>Industrial Development Authority (IDA) Ireland</li> <li>Competition and Consumer Protection Commission (CCPC)</li> <li>Health and Safety Authority</li> <li>National Standards Authority of Ireland</li> <li>InterTrade Ireland</li> </ul>
Department of Environment Climate & Communications	<ul> <li>Advisory Committee of the EPA</li> <li>Bord na Mona</li> <li>Digital Hub Development Agency</li> <li>EirGrid</li> <li>Electricity Supply Bord</li> <li>Environmental Protection Agency (EPA)</li> <li>Inland Fisheries Ireland</li> <li>Sustainable Energy Authority of Ireland</li> </ul>

Department of Further and Higher Education, Research, Innovation and Science	<ul> <li>Higher Education Authority</li> <li>Irish Research Council</li> <li>Quality and Qualifications Ireland (QQI)</li> <li>Science Foundation Ireland</li> <li>Skillnet Ireland</li> </ul>
Department of Health	<ul> <li>Food Safety Authority of Ireland</li> <li>Health Research Board</li> <li>Health Research Executive (HSE)</li> <li>SafeFood</li> </ul>
Department of Rural and Community Development	<ul><li>Western Development Commission</li><li>Pobal</li></ul>
Department of Housing, Local Government and Heritage	<ul> <li>An Board Pleanala</li> <li>Ervia (Bord Gais)</li> <li>Gas Networks Ireland</li> <li>Irish Water</li> <li>Land Development Agency</li> </ul>
Other Related State Bodies	<ul> <li>National Economic and Social Council</li> <li>Climate Change Advisory Committee</li> <li>Inter Departmental Committee on Climate Change</li> <li>Food Vision 2030 including the sub groups on:</li> <li>Dairy</li> <li>Beef &amp; Sheep</li> </ul>




4. There are many good strategies and plans, but very limited accountability for implementation.

5. There are many stakeholders across the marine, land, agri-food system making coordination a real challenge.



## 10. Policy and Governance



#### **Green Architecture of CAP has 3 Elements**

#### Conditionality

- All CAP payments are based on meeting minimum requirements and standards for the maintenance of land in Good Agricultural and Environmental Condition (GAECs).
- For 2023-27 some new GAECs have been introduced and others have been enhanced. **The GAECs are:**
- > Maintenance of permanent grassland.
- > Protection of wetland and peatland.
- > Ban on burning arable stubble, except for plant health reasons.
- > Establishment of buffer strips along water courses.
- > Tillage management or other appropriate cultivation techniques to limit the risk of soil degradation and erosion, taking into account the slope gradient.
- > Minimum soil cover to avoid bare soil in period(s) and areas that are most sensitive.
- > Crop rotation in arable land.
- Minimum share (4%) of agricultural area devoted to "space for nature"; Retention of landscape features.; Ban on cutting hedges and trees during the bird breeding and rearing season; Measures for avoiding invasive plant species.
- Ban on converting or ploughing permanent grassland designated as environmentally sensitive permanent grasslands (ESPG) in Natura 2000 sites.

#### **Pillar I Eco Schemes**

• A voluntary Eco Scheme to build on the GAECs and expand environmental ambition at farm level.

#### **Pillar II Climate & Environment Related Interventions**

 Ambitious interventions will deliver significant long-term environmental improvement through participation by a significant number of farmers, with each making a strong improvement on their farm. This broad range of interventions will build on, and complement, achievements under Conditionality and the Eco Scheme. These actions will be supported by new CAP Networks to communicate best practice and strengthen knowledge and innovation networks.

#### Indicative Financial Allocations for the CAP Interventions

#### Table 1: Indicative breakdown of Ireland's 2023-2027 CSP by Pillar 1 interventions Pillar 1 intervention €(m) Basic Income Support for Sustainability (BISS) 3,642.5 Complementary income support for young farmers (CIS-YF) 177.9 Complementary redistributive income support for sustainability (CRISS) 593.1 Eco-Scheme 1,482.9 Protein Aid 35.0 Sectoral Intervention in the Fruit and Vegetable Sector 44.7 Sectoral Intervention for the Apiculture sector 0.6 Total Pillar 1 5,976.7

#### Table 2: Indicative breakdown of Ireland's 2023-2027 CSP by Pillar 2 interventions

Table 1 marate of calcount of neurors 20232027 cost by this 2 methods	
Pillar 1 intervention	€(m)
Areas of Natural Constraint (ANC)	1,250.0
Agri-Climate Rural Environment Scheme (ACRES)	1,500.0
ACRES Training	21.5
Straw Incorporation Measure	50.0
Organic Farming Scheme	256.0
On farm Capital Investment Scheme	100.0
Suckler Carbon Efficiency Programme incl training	260.0
Early Stage support for Producer Organisations	1.5
Continuous Professional Development for Advisors	1.9
European Innovation Partnerships (EIPs)	36.1
Knowledge Transfer Groups	71.1
Dairy Beef Welfare Scheme	25.0
Sheep Improvement Scheme	100.0
Collaborative Farming Grant	2.0
Technical Assistance	6.5
LEADER	180
Total Pillar 2	3,861.6

4. There are many good strategies and plans, but very limited accountability for implementation.

5. There are many stakeholders across the marine, land, agri-food system making coordination a real challenge.

# Ireland Land<br/>Afgi-Food<br/>SectorPrimary<br/>Production:<br/>on LandPrimary<br/>Production:<br/>MarineForestry,<br/>Peatlands &<br/>LULUCFPrimary<br/>Primary<br/>Processors<br/>& FG Manu-<br/>facturersPrimary<br/>Processors<br/>& FG Manu-<br/>facturersPrimary<br/>Primary<br/>Transport,<br/>Storage &<br/>DistributionConsumers,<br/>Food Service<br/>& RetailTrade,<br/>fsod Service<br/>& RetailKnowledge,<br/>Trade,<br/>Tansport,<br/>MarketsBioeconomyEnvironmental<br/>DriversEnabling<br/>Environmental<br/>DriversFood System<br/>Outcomes

## 10. Policy and Governance

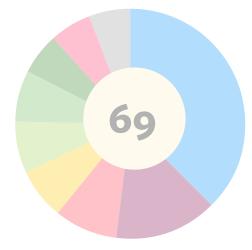


## Governance



Governance Within Department of Agriculture, Food and the Marine (DAFM):

#### Number of Divisions by Section



- 26 One Welfare One Health
- 10 Pillar I & II Coordinationtion
- 6 Strategic Communications
- 5 Seafood and Marine
- 5 BREXIT
- 5 Governance
- 4 Environment
- 4 Agri-Food Strategy
- 4 Project Management Office (PMC

## **Key Irish Policies and Policy Inputs**

#### • Climate Action and Low Carbon Development (Amendment) Act 2021

- > Economy wide carbon budgets and sectoral emissions ceilings set in 2022.
- > Climate Action Plan 2023 (published annually) launched in Dec 2022. This plan implements the carbon budgets and sectoral emissions ceilings and sets out a roadmap for taking decisive action to halve our emissions by 2030.

#### • Circular Economy and Miscellaneous Provisions Act 2022

- > Incentivises the use of reusable and recyclable alternatives to a range of wasteful single-use disposable packaging and other items.
- Re-designates the existing Environment Fund as a Circular Economy Fund, which will remain ring-fenced to provide support for environmental and circular economy projects.
- > Introduces a mandatory segregation and incentivised charging regime for commercial waste, similar to what exists for the household market. This will increase waste separation and support increased re-cycling rates.
- > Places the Circular Economy Strategy and National Food Loss Prevention Roadmap on a statutory footing, establishing a legal requirement for governments to develop and periodically update these 2 policies.
- Streamlines the national processes for End-of-Waste and By-Products decisions, tackling the delays which can be encountered by industry, and supporting the availability of recycled secondary raw materials in the Irish market, and
- > Consolidates the government's policy of keeping fossil fuels in the ground by introducing prohibitions on exploration for and extraction of coal, lignite and oil shale
- National Policy Statement on the BioEconomy
- Ireland's Smart Specialisation Strategy
- Food Vision 2030
- AgClimatise
- Marginal Abatement Cost Curve (MACC)



- Sustainable food production
- Sustainable food consumption
- Sustainable food Processing & Distribution

## CHALLENGES

- 1. EU policy is driving changes in Irish policy, but implementation of actions to achieve actual sustainability outcomes is still laggi
- 2. CAP is ambitious in its aims, but many farmers will be able to access payments without the need to implement much on their farms
- 3. There is a willingness to make the system more sustainable, but institutions and policies will need to change to align with systemic challenges.
- 4. There are many good strategies and plans, but very limited accountability for implementation.
- 5. There are many stakeholders across the marine, land, agri-food system making coordination a real challenge.

**< >** 



## 11. Bioeconomy



## Ireland Bioeconomy Approach

The bioeconomy is the part of the economy which uses renewable resources from agriculture, forestry and the marine to produce food, feed, materials and energy, while reducing waste, in support of achieving a sustainable and climate neutral society.

The Whole of Government Circular Economy Strategy is Ireland's first national circular economy strategy. The Strategy is a key addition to Government's drive to achieve a 51% reduction in overall greenhouse gas emissions by 2030 and to get on a path to reach net-zero emissions by no later than 2050

#### People employed in the bioeconomy in Ireland and value of the sector:

## 178.7k

Number of people

employed in biomass

producing and

converting sectors

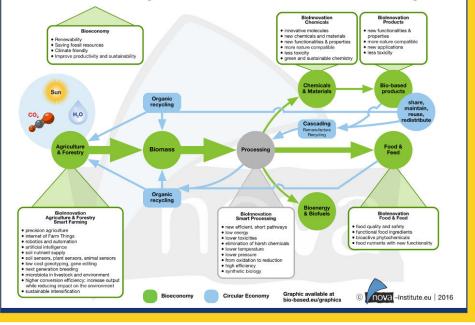






Value added per person employed in biomass producing and converting sectors

#### **Bioeconomy: More than Circular Economy**





#### The Irish Bioeconomy – Major Components



Flagship Research in Ireland

- 1. Strengthening policy coherence across government with regard to the bioeconomy
- 2. Establishing a network of commercial entities and public bodies to inform the development of the bioeconomy
- 3. De-risking engagement in innovation and EU funding opportunities
- 4. Encouraging the translation of research into real world applications through promoting collaboration between research institutions (academia) and industry, including the use of pilots/demonstrators
- 5. Addressing barriers to the minimisation and valorisation of organic wastes.





Х

## 11. Bioeconomy

## Ireland Bioeconomy Approach

#### The Irish Bioeconomy – Major Components

#### 1. Agriculture, Forestry and Marine

> These sectors form a major part of the bioeconomy as they draw on Ireland's natural resources and produce many of the biomass resources upon which Ireland's wider bioeconomy will be based.

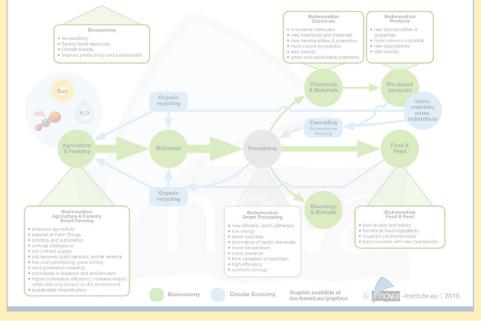
#### 2. Bio-based Materials and Chemicals

> Renewable biomass is envisaged to become a major source of inputs for the production of chemicals, plastics, textiles, materials and fuels in the future. This new component of the bioeconomy will depend on the sustainable production and harvesting of biological resources and residual waste flows across multiple sectors, including agriculture, marine, forestry and the waste sector.

#### 3. Bioenergy and Biofuels

> Biomass is likely to become a significant fuel source for the future low carbon economy, at least in the short term. Biomass can be used to produce electricity or thermal energy (bioenergy), or transportation fuels (biofuels). There will, however need to be trade-offs to ensure importing of biomass does not hinder sustainability globally and to manage the demand for biomass for food, high value chemicals and bioenergy.

### **Bioeconomy: More than Circular Economy**





#### The Irish Bioeconomy – Major Components



Flagship Research in Ireland

## CHALLENGES

- 1. Strengthening policy coherence across government with regard to the bioeconomy
- 2. Establishing a network of commercial entities and public bodies to inform the development of the bioeconomy
- 3. De-risking engagement in innovation and EU funding opportunities

4. Encouraging the translation of research into real world applications through promoting collaboration between research institutions (academia) and industry, including the use of pilots/demonstrators

5. Addressing barriers to the minimisation and valorisation of organic wastes.





## 11. Bioeconomy

## **Ireland Bioeconomy Approach**

## **Flagship Research in Ireland**



#### 1. Farm Zero C

Farm Zero C is a collaboration between BiOrbic, Carbery and others to address the challenge of carbon neutral farming. This presents a holistic view of the farm to reduce greenhouse gas emissions and increase the health and resilience of the farm.

SOIL AND GRASSLAND

multi-species swards. This allows for reduced use of fertiliser.



areas.

#### RENEWABLE ENERGY

Sourcing energy through renewable means where possible to reduce the farm's reliance on carbon emitting fossil fuels.

A world first for agriculture,

collaborators have undertaken an interdisciplinary programme

of work, targeting numerous

BiOrbic, Carbery and their



Capturing carbon within the soil by planting



#### BIODIVERSITY

Maintaining biodiversity on the farm, taking advantage of ecosystem services for less reliance on pesticides and fertiliser.

LIFE-CYCLE ANALYSIS

Thorough analysis of plant and animal lifecycles on the farm to understand overall carbon emissions

Trialling different types of diet that change

animal digestion, reducing the amount of

greenhouse gas emitted through belching.

## **Bioeconomy: More than Circular Economy**



#### 2. Biorefinery Glas

Biorefinery Glas is a first demonstration of small-scale biorefinery in Ireland, supporting development of new business models and farmer diversification into the circular bioeconomy. Biorefinery Glas is a first step towards changing the role of farmers in the bioeconomy, from suppliers of biomass to producers of finished and semi-finished products.

The project will demonstrate a replicable small-scale biorefinery with farmers in the West Cork Region. Through biorefining, perennial ryegrass is fractionated into a variety of new products in a process which improves the protein efficiency, value and sustainability of our grasslands.

#### The Project Targets

- a 40% increase in usable protein per hectare
- expects to achieve a 25% reduction in nitrogen emissions in cattle excrement
- additional emissions savings through displacement of soybean feed imports

Grass biorefining will help to create a carbon neutral dairy farm.

## CHALLENGES



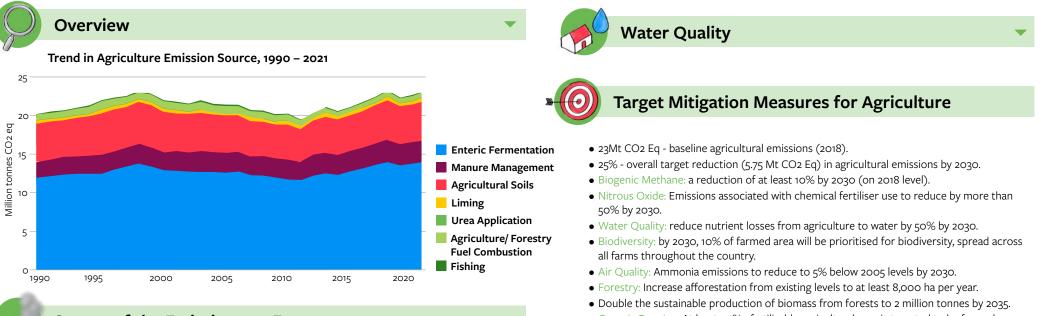
3. De-risking engagement in innovation and EU funding opportunities



5. Addressing barriers to the minimisation and valorisation of organic wastes.







## Source of the Emissions on Farms

In Ireland, agriculture currently contributes **37% of the total GHGs** emitted. GHG emissions on Irish farms come primarily from:

- methane belched by cattle and sheep
- fertiliser use
- animal excrement
- diesel

The latest estimates show that total emissions in the Agriculture sector have **increased by 15.0% from 1990 to 2021** mainly driven by a **17.7% increase** in methane emissions from enteric fermentation and a **29.6% increase** in emissions from manure management.

## CHALLENGES

#### 1. Monitoring and enforcement of targets.

- 2. Scaling activities rapidly across the thousands of farmers.
- 3. Building capabilities in the sector to support the transition.
- 4. Leveraging technology to support stakeholders and enable the transition.
- 5. Collaboration across key departments and organisations.

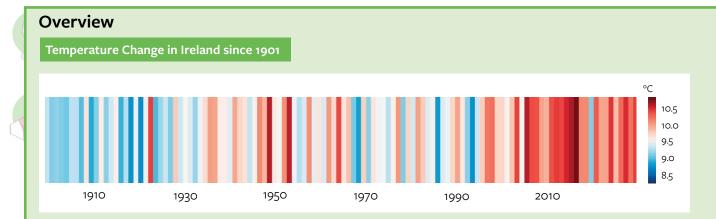
- Organic Farming: At least 7.5% of utilisable agricultural area is targeted to be farmed organically by 2030.
- Seafood: Achieve 30% of marine protected areas by 2030.
- Food Waste: halve the level of food waste per person by 2030.

#### Practical targets for farmers

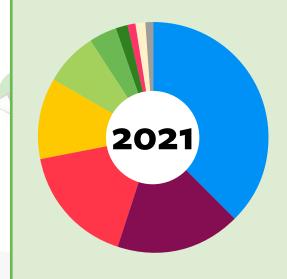
- 20% reduction in chemical N use.
- 65% of CAN replaced by protected urea.
- 90% of slurry spread by low-emission slurry spreading.
- 90% of dairy herds milk recording.
- 70% of suckler herds weight recording.
- 3 month reduction in age at slaughter.
- 1.6Twh biomethane injected into gas grid.
- Diversification of farming systems/income streams.







#### 61.52 Million tonnes CO2 eq (excl. LULUCF)



- 37.5% Agriculture
- 17.7% Transport
- 16.7% Energy Industries
- 11.4% Residential
- 7.5% Manufacturing Combustion
- 4% Industrial Processes
- 1.5% Waste
- 1.3% Commercial
  - 1.2% **F-Gases**
- 1.1% Public Services

Emission growth in Agriculture mainly due to:
Fertiliser use +5.2%
Dairy cow numbers + 2.8%

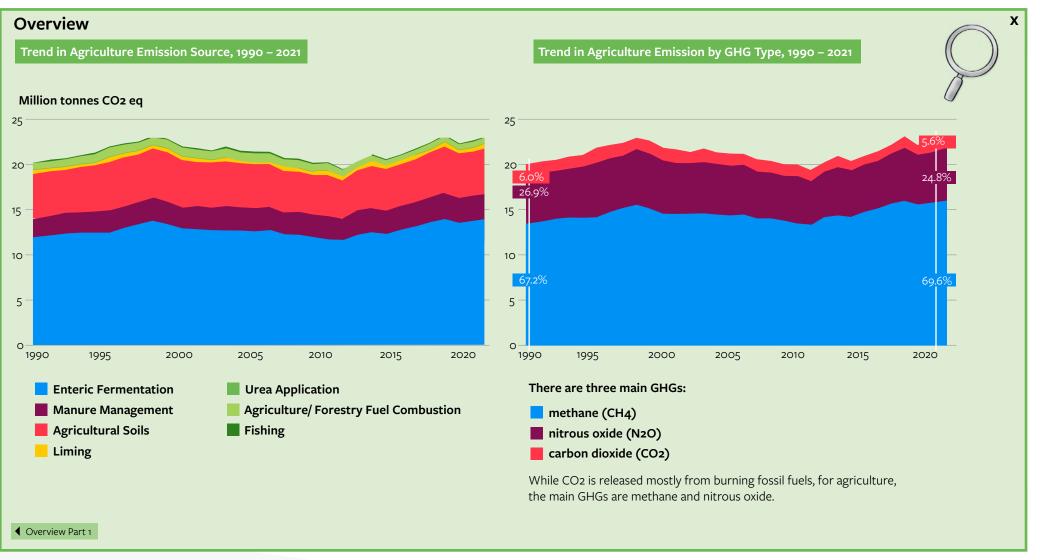
- from 2020 to 2021 Milk Production +5.5%
  - greenhouse ass emissions from agriculture is
- The trend in greenhouse gas emissions from agriculture is largely determined by the number of livestock and application rates of nitrogen fertilisers.
- Migitating agricultural emissions requires changes in agricultural practices. Limiting application rates of fertilizer would have benefits for climate change and also for water quality.
- As other sectors reduce their total emissions, the proportion coming from agriculture is expected to increase.

Overview Part 2 🕨

## CHALLENGES

- 1. Monitoring and enforcement of targets.
- 2. Scaling activities rapidly across the thousands of farmers.
- 3. Building capabilities in the sector to support the transition.
- 4. Leveraging technology to support stakeholders and enable the transition.
- 5. Collaboration across key departments and organisations.





- 1. Monitoring and enforcement of targets.
- 2. Scaling activities rapidly across the thousands of farmers.
- Building capabilities in the sector to support the transition.
- 4. Leveraging technology to support stakeholders and enable the transition.
- 5. Collaboration across key departments and organisations.

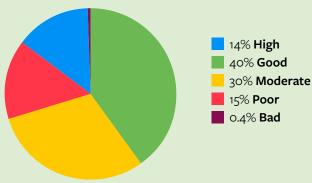


#### Water Quality


Overall, our water quality has declined. The number of water bodies in satisfactory condition in our estuaries and coastal waters has declined by almost 16 percent and 10 percent respectively since the last assessment (2013-2018).

#### The main causes are:

- Run-off of nutrients, sediment and pesticides from agricultural lands and farmyards.
- Activities such as land drainage, navigational dredging and the presence of barriers such as dams, weirs or culverts in water courses.
- Discharges of poorly treated sewage from urban waste water treatment plants, domestic treatment systems and storm water overflows.
- Run-off of nutrients and sediment from forestry operations.



When nutrients such as nitrogen and phosphorus enter our waterways they cause an increase in the growth of plants and algae. This in turn clogs up our water courses, uses up oxygen and harms other aquatic life such as insects and fish. The percentage of impacted water bodies affected by different activities. Some water bodies are affected by more than one activity



Monitoring and enforcement of targets.

- 2. Scaling activities rapidly across the thousands of farmers.
- 3. Building capabilities in the sector to support the transition.
- 4. Leveraging technology to support stakeholders and enable the transition.
- 5. Collaboration across key departments and organisations.

Χ



Igir

Green

IRELAND

## 13. Enabling Environment



## **Origin Green**

Origin Green is Ireland's pioneering food and drink sustainability programme, operating on a national scale, uniting government, the private sector and the full supply chain from farmers to food producers and right through to the foodservice and retail sectors.

The programme is the worlds' only national food and drink sustainability programme, and enables the industry to set and achieve measurable sustainability targets that respect the environment and serve local communities more effectively.

Verified Origin Green members account for 90% of our food and drink exports and over 70% of our domestic retail market.

#### The programme collaborates with:



## Progress under Origin Green

#### Over a five-year period under Origin Green

- over 290,000 carbon assessments took place on beef and dairy farms.
- Farms that joined the Sustainable Beef and Lamb Assurance Schemes in 2014 saw an average of **6.3% reduction in CO2** per unit of beef produced by year end 2019.
- Farms that joined the Sustainable Dairy Assurance Schemes in 2014 saw an average of **6% reduction in CO2 per unit of milk** produced to year end 2019.
- Data for 2016-2021 shows that this progress has stagnated.

#### Origin Green Topics that Farmers are measured against:

- Greenhouse gas emissions
- Biodiversity
- Water use
- Energy efficiency
- Soil management
- Socio-economic factors

#### Origin Green Topics that Food Businesses are measured against:

- Supplier Sustainability Certification, Supplier Initiatives & Packaging.
- Manufacturing processes & operations (energy-water-waste-emissions-biodiversity).
- Social sustainability (health & nutrition-community initiatives-employee wellbeing diversity & inclusion).

## Bord Bia Quality Mark



The European Green Deal



1. The streamlining of on-farm audits to reduce the burden on Primary Producers.

- 2. The Standardisation of Quality Assurance Schemes and Metrics across the different Value Chain stakeholders.
- 3. Change the current focus on Emission Intensity to a Total Emissions focus



## 13. Enabling Environment




#### **Origin Green**

Origin Green is Ireland's pioneering food and drink sustainability programme, operating on a national scale, uniting government, the private sector and the full supply chain from farmers to food producers and right through to the foodservice and retail sectors.

The programme is the worlds' only national food and drink sustainability programme, and enables the industry to set and achieve measurable sustainability targets that respect the environment and serve local communities more effectively.

Verified Origin Green members account for 90% of our food and drink exports and over 70% of our domestic retail market.

#### The programme collaborates with:



## **Progress under Origin Green**

#### Over a five-year period under Origin Green

- over 290,000 carbon assessments took place on beef and dairy farms.
- Farms that joined the Sustainable Beef and Lamb Assurance Schemes in 2014 saw an average of **6.3% reduction in CO2** per unit of beef produced by year end 2019.
- Farms that joined the Sustainable Dairy Assurance Schemes in 2014 saw an average of **6% reduction in CO2 per unit of milk** produced to year end 2019.
- Data for 2016–2021 shows that this progress has stagnated.

Origin Green Topics that Farmers are measured against:

## **Bord Bia Quality Mark**

Around **50,000 farmers** and **over 100 processors** are accredited to the Bord Bia Quality Assurance Schemes. The Quality Mark can be used on red meat, poultry, eggs, fruit/vegetables and plants.

#### Values embodied:

- Farmed with care
- Trust it
- Safe

#### **Bord Bia Quality Mark**



Х

The European Green Deal

## **CHALLENGES**

1. The streamlining of on-farm audits to reduce the burden on Primary Producers.

- 2. The Standardisation of Quality Assurance Schemes and Metrics across the different Value Chain stakeholders.
- 3. Change the current focus on Emission Intensity to a Total Emissions focu

## Ireland Land<br/>Afgi-Food<br/>SectorPrimary<br/>Production:<br/>on LandPrimary<br/>Production:<br/>MarinePrimary<br/>Prosessors<br/>LULUCFPrimary<br/>Primary<br/>Processors<br/>& FG Manu-<br/>facturersPrimary<br/>Processors<br/>& FG Manu-<br/>facturersPrimary<br/>Primary<br/>Processors<br/>& RetailConsumers,<br/>Food Service<br/>& RetailTrade,<br/>Export, Import,<br/>MarketsKnowledge,<br/>Trade,<br/>Export, Import,<br/>MarketsPolicy and<br/>GovernanceBioeconomyEnvironmental<br/>DriversPood System<br/>Outcomes

## 13. Enabling Environment



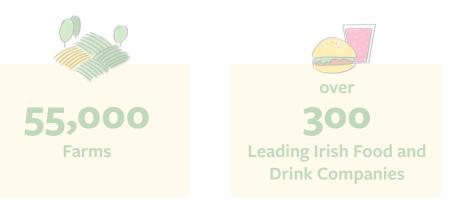
## **Origin Green**

Origin Green is Ireland's pioneering food and drink sustainability programme, operating on a national scale, uniting government, the private sector and the full supply chain from farmers to food producers and right through to the foodservice and retail sectors.

The programme is the worlds' only national food and drink sustainability programme, and enables the industry to set and achieve measurable sustainability targets that respect the environment and serve local communities more effectively.

Verified Origin Green members account for 90% of our food and drink exports and over 70% of our domestic retail market.

#### The programme collaborates with:





The European Commission adopted a set of proposals to make the EU's climate, energy, transport and taxation policies fit for reducing net greenhouse gas emissions by **at least 55% by 2030**, compared to 1990 levels.

#### The EU's goals for the Food sector are:

- to ensure food security in the face of climate change and biodiversity loss.
- reduce the environmental and climate footprint of the EU food system.
- strengthen the EU food system's resilience.
- lead a global transition towards competitive sustainability from farm to fork.

## The EU Farm to Fork Strategy aims to accelerate our transition to a sustainable food system that should:

- have a neutral or positive environmental impact.
- help to mitigate climate change and adapt to its impacts.
- reverse the loss of biodiversity.
- ensure food security, nutrition and public health, making sure that everyone. has access to sufficient, safe, nutritious, sustainable food.
- preserve affordability of food while generating fairer economic returns, fostering competitiveness of the EU supply sector and promoting fair trade.



Х

diversity & inclusion).

**Bord Bia Quality Mark** 

The European Green Deal



1. The streamlining of on-farm audits to reduce the burden on Primary Producers.

2. The Standardisation of Quality Assurance Schemes and Metrics across the different Value Chain stakeholders.

3. Change the current focus on Emission Intensity to a Total Emissions focu

4. To ensure the implementation of the changes needed to enable the Transition to a Climate Neutral Land-Agri-Food sector in Ireland in the required timeframe.



## 14. Food System Outcomes



#### Food Vision 2030

- Current 10 year strategy for the agri-food sector
  - > Revised every five years
- Overall aim to be a world leader in sustainable food systems by 2030.
- Four missions agreed by sector stakeholders.

#### **MISSION 1**

#### A Climate Smart, Environmentally Sustainable Agri-Food Sector

- **Goal 1:** Develop a Climate Neutral Agri-Food System by 2050.
- **Goal 2:** Restore and Enhance Biodiversity.
- **Goal 3:** Protect High Status Sites and Contribute to Achieving Good Water Quality and Healthy Aquatic Ecosystems.
- **Goal 4:** Develop Diverse, Multi-Functional Forests.
- **Goal 5:** Enhance the Environmental Sustainability of the Seafood Sector.
- **Goal 6:** Embed the Agri-Food Sector in the Circular, Regenerative Bioeconomy.
- **Goal 7:** Strengthen Origin Green and other Sustainability Supports to Reflect the Higher Level of Ambition for the Agri-Food Sector.

#### MISSION 2

#### Viable and Resilient Primary Producers, with Enhanced Well-Being

- **Goal 1:** Improve the Competitiveness and Productivity of Primary Producers.
- **Goal 2:** Improve the Creation and Equitable Distribution of Value.
- **Goal 3:** Increase Primary Producer Diversification & Resilience.
- **Goal 4:** Improve the Social Sustainability of Primary Producers.

## 2050 Vision

- Aim for a climate neutral economy by 2050.
- No long term dialogue/planning in place to develop a vision for what the sector will be like in 2050 or for how this might be achieved.

#### MISSION 3

#### Food which is Safe, Nutritious and Appealing; Trusted and Valued at Home and Abroad

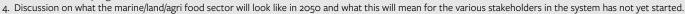
- **Goal 1:** Prioritise Coherent Food and Health Policies to Deliver Improved Health Outcomes.
- **Goal 2:** Enhance Consumer Trust in our Food System, Providing Evidence of a Safe, Ethical Food Supply.
- **Goal 3:** Create Value Add in Food Through Insight, Innovation and Product Differentiation.
- **Goal 4:** Develop Market Opportunities at Home and Abroad.

#### **MISSION 4**

#### An Innovative, Competitive & Resilient Agri-Food Sector, Driven by Technology and Talent

- **Goal 1:** Move to a Challenge-Focused Innovation System.
- **Goal 2:** A Strategic Funding Approach for Research, Development and Innovation.
- **Goal 3:** Develop a Dynamic Knowledge Exchange Environment.
- **Goal 4:** Enhance the Use of Technology and Data.
- Goal 5: Maintain and Improve Competitiveness and Resilience.
- **Goal 6:** Attract and Nurture Diverse and Inclusive Talent.
- **Goal 7:** Policy Coherence in Sustainable Food Systems between Ireland's Domestic Policy and its Development Cooperation and Foreign Policy.

- 1. Accountability for implementing recommendations of Food Vision 2030.
- 2. There is no agreed definition of a sustainable food system in Ireland as yet. > Similarly there is no definition of a sustainable farm in Ireland as yet.
- 3. Baselines and targets have not been set for all indicators.
- > This is a work in progress.







#### **15. List of Sources**

BIM - The business of Seafood 2020 BIM - Bord lascaigh Mhara publish Annual Business of Seafood Report

Bioeconomy Finland - https://www.bioeconomy.fi/bioeconomy-more-than-circular-economy/

Biorbic - https://biorbic.com/bioeconomy/

Biorbic - Farm Zero C https://biorbic.com/farm-zero-c/

Biorefinery Glas - https://biorefineryglas.eu/

Bord Bia - Quality Mark Quality Mark - Bord Bia | Irish Food Board

Bord Bia Bord Bia - The Irish Food Board

Central Statistics Office https://www.cso.ie/en/index.html

CGF - Overview of the Irish Retail Landscape Overview of the Irish Retail Landscape - The Consumer Goods
Forum

CSO - Household Consumption <u>https://www.cso.ie/en/releasesandpublications/fp/p-favca/</u> foodandagricultureavaluechainanalysis/householdconsumption/\_

CSO - Road Freight Transport Road Freight Transport - CSO - Central Statistics Office

DAFM - Annual Review and Outlook for Agriculture, Food and the Marine 2022 gov.ie - <u>Annual Review and</u> <u>Outlook for Agriculture, Food and the Marine 2022 (www.gov.ie)</u>

DAFM - The Bioeconomy https://www.gov.ie/en/publication/9a7e1-the-bioeconomy/

DAFM – Corporate Governance Framework September 2019 <u>https://www.gov.ie/en/organisation-information/337af-corporate-governance-framework-september-2019/</u>

DAFM - Food Vision 2030 https://www.gov.ie/en/publication/c73a3-food-vision-2030-a-world-leaderin-sustainable-food-systems/

DAFM - Ireland's CAP Strategic Plan 2023-2027 https://www.gov.ie/en/publication/76026-commonagricultural-policy-cap-post-2020/

DECC - Carbon Budgets gov.ie - Carbon Budgets (www.gov.ie)

DECC - Sectoral Emissions Ceilings gov.ie - Sectoral Emissions Ceilings (www.gov.ie)

DFHERIS (2021) R&D Budget 2020-2021: Government Budget allocations for R&D https://assets.gov. ie/207607/3ad7d412-8069-4387-a40c-b5631605aaac.pdf

Eat Forum – Diets-for-a-Better-Future https://eatforum.org/content/uploads/2020/07/Diets-for-a-Better-Future\_G20\_National-Dietary-Guidelines.pdf

EPA - Food waste Food waste | Environmental Protection Agency (epa.ie)

EPA - Food Waste in Our Homes Food Waste in Our Homes - Stop Food Waste

EPA – Greenhouse gas emissions and projections Greenhouse gas emissions and projections | Environmental Protection Agency (epa.ie)

EPA - Stop Food Waste Stop Food Waste - Reduce your food waste and save yourself money!

EPA - Transport Transport | Environmental Protection Agency (epa.ie)

EPA - Greenhouse-Gas-Emissions-Infographic https://www.epa.ie/publications/monitoring--assessment/ climate-change/air-emissions/EPA-Greenhouse-Gas-Emissions-Infographic-2021.pdf

EPA - Ireland's-Environment-Mapbook EPA-Ireland's-Environment-Mapbook2011.4.pdf

EPA - Ireland's-Environment-Mapbook https://www.epa.ie/publications/monitoring--assessment/assessment/state-of-the-environment/EPA-Ireland's-Environment-Mapbook2o-CH5.pdf

EPA - Water Quality Summary https://www.epa.ie/publications/monitoring--assessment/freshwater--marine/WaterQuality\_SummaryReport.pdf

European - Alternative fuels Alternative fuels | European Alternative Fuels Observatory (europa.eu)

European – Delivering The European Green Deal https://ec.europa.eu/commission/presscorner/detail/en/ fs\_21\_3671

European – Farm to Fork Strategy Farm to Fork Strategy (europa.eu)

European – Ireland | European Alternative Fuels Observatory Ireland | European Alternative Fuels Observatory (europa.eu)

European Green Deal European Green Deal (europa.eu)

HSE - Obesity https://www.hse.ie/eng/about/who/cspd/ncps/obesity/

KPMG – Irish-consumers-local-produce-agribusiness <u>https://home.kpmg/ie/en/home/media/press-</u>releases/2022/03/irish-consumers-local-produce-agribusiness.html

KPMG – Next Generation Retail – a survey of Irish consumers <u>Next Generation Retail – a survey of Irish</u> consumers (assets.kpmg)

Marine Ireland Industry Network https://marine-ireland.ie/

Origin Green Origin Green

Statista – Ireland: Grocery market share 2022 Ireland: Grocery market share 2022 | Statista

Teagasc - Forest Statistics Ireland 2022 https://www.teagasc.ie/media/website/crops/forestry/advice/ Forest-Statistics-Ireland-2022.pdf

Teagasc – Understanding greenhouse gas emissions on farms <a href="https://www.teagasc.ie/environment/climate-change--air-quality/signpost-programme/publications-/understanding-greenhouse-gas-emissions-on-farms/">https://www.teagasc.ie/environment/</a> climate-change--air-quality/signpost-programme/publications-/understanding-greenhouse-gasemissions-on-farms/</a>

Teagasc climate action strategy launch https://www.teagasc.ie/publications/2022/teagasc-climateaction-strategy-launch.php